# BUDRACK PROFESSIONAL SERIES



The Budrack Professional Series provides all of the features that one expects in a high end Cabinet Rack and more.

## **DESIGN FEATURES**

- Sturdy and durable steel construction. Mounting rails 14 GA, other parts 18 GA
- Furnished complete with ventilated tempered glass front door, locking rear door, removable sides
- EIA 310 compliant for 19" mount equipment
- Two pairs of fully adjustable panel mounting rails included. The panel mounting rails include unique notch at each "U" point to allow for rapid equipment location identification
- Top mount fan box installed. Two fans for 23" depth, four fans for 31" depth
- Includes ventilated shelves (one shelf in the 24U high cabinet, two shelves in the 40U and 45U cabinets)
- Includes four casters and four levelers (unassembled)
- Large cutout in base. Cutout comes covered by 2.5" deep metal cover plates that allow for adjustable opening providing as much or as little open space for cable access
- 2 additional 13" x 2.5" cutouts in front and rear of the base also come with readily removable covers
- · Vented at top and bottom of sides, which also can be locked
- · Comes fully assembled
- Finish: Black textured powder coating easy to clean
- · Other sizes and modifications are available upon request

|   | ORDERING INFORMATION   |  |     |  |                                |               |                           |               |
|---|--|--|-----|--|--------------------------------|---------------|---------------------------|---------------|
|   | Catalog No.  | Panel Space (inches)<br>(width × height) | "U" | Overall Dimensions<br>(inches)<br>(width × depth × height) | Clear Inside<br>Depth (inches) | Wt.<br>(Lbs.) | Additional<br>Fixed Shelf | Wt.<br>(Lbs.) |
|   | BRP-12202  | $19.00 \times 42.00$                     | 24  | $23.62 \times 23.62 \times 49.40$                          | 20.88                          | 222           | SH-12706                  | 5             |
|   | BRP-12206  | 19.00 × 70.00                            | 40  | 23.62 × 23.62 × 77.40                                      | 20.88                          | 305           | SH-12706                  | 5             |
|   | BRP-12208  | 19.00 × 78.75                            | 45  | 23.62 × 23.62 × 86.15                                      | 20.88                          | 327           | SH-12706                  | 5             |
| - | BRP-12212  | 19.00 × 42.00                            | 24  | 23.62 × 31.50 × 49.40                                      | 28.75                          | 254           | SH-12708                  | 6             |
| - | BRP-12216  | 19.00 × 70.00                            | 40  | 23.62 × 31.50 × 77.40                                      | 28.75                          | 345           | SH-12708                  | 6             |
|   | BRP-12218  | 19.00 × 78.75                            | 45  | 23.62 × 31.50 × 86.15                                      | 28.75                          | 370           | SH-12708                  | 6             |
|   | Contact the factory for other sizes and finishes and modifications |  |     |  |                                |               |                           |               |

# SERVER RACK PROFESSIONAL SERIES



New sizes provide additional 3.50" of space in front and rear both for wiring and accessories. Sturdy welded steel construction. Comes with a fan box with 4 fans and ventilated shelves. Ships fully assembled.

#### **DESIGN FEATURES**

Bud's Server Rack Professional Series provides all of the features that one expects in a high end server rack and more! Each rack includes the following:

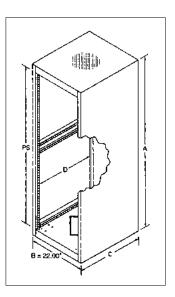
- · Sturdy welded construction with 1700 lb. weight capacity
- · Fully ventilated locking front door that can be mounted left or right
- Split rear door with solid triple point latching system.
- Two pairs of panel mounting rails with unique notches at "U" increments to ease equipment installation
- · Panel mounting rails are fully adjustable front and back
- Fan box with 4 fans
- Includes four casters and four levelers (unassembled)
- Includes ventilated shelves (one with 27" cabinet and two with 42" cabinet)
- 6 cable management brackets
- · Sides are easily removable to allow quick assembly access
- Rack made of 18 ga. steel with 14 ga. panel mounting rails
- Open base for convenient cable access
- Covered slot in top for additional cable access
- · Vented at top and bottom of sides
- · Comes fully assembled

#### FINISH

• Black textured powder coating (easy to clean)

| ORDERING INFORMATION   |   |     |  |                                |                       |                  |                     |
|--|---|-----|--|--------------------------------|-----------------------|------------------|---------------------|
| Catalog No.  | Panel Space<br>(inches) (width ×<br>height) | "U" | Overall Dimensions<br>(width × depth × height)<br>(inches) | Clear Inside<br>Depth (inches) | Cabinet<br>Wt. (Lbs.) | Add'l<br>Shelves | Shelf Wt.<br>(Lbs.) |
| SRP-8131   | 19.00 × 47.25                               | 27  | $23.62 \times 35.43 \times 52.32$                          | 28.19"                         | 270                   |                  |                     |
| SRP-8134   | 19.00 × 73.50                               | 42  | 23.62 × 35.43 × 78.70                                      | 28.19"                         | 360                   | SH-12709         | 8                   |
| SRP-8137   | 19.00 x 78.75                               | 45  | 23.62 x 35.43 x 83.95                                      | 28.19"                         | 378                   |                  |                     |
| SRP-8141   | 19.00 × 47.25                               | 27  | 23.62 × 43.30 × 52.32                                      | 36.06"                         | 293                   |                  |                     |
| SRP-8144   | 19.00 × 73.50                               | 42  | 23.62 × 43.30 × 78.70                                      | 36.06"                         | 390                   | SH-12711         | 10                  |
| SRP-8147   | 19.00 x 78.75                               | 45  | 23.62 x 43.30 x 83.95                                      | 36.06"                         | 409                   |                  |                     |
| Additional 3.50" of space in front and rear both for wiring and accessories.  Contact the factory for other sizes and finishes |   |     |  |                                |                       |                  |                     |

# **VALURACK**





| ORDERING INFORMATION |                |                           |                       |                |  |  |
|----------------------|----------------|---------------------------|-----------------------|----------------|--|--|
| Catalog<br>Number    | Panel<br>Space | Overall Size<br>H × W × D | Clear Inside<br>Depth | Weight<br>Lbs. |  |  |
| VR-8924              | 61.25"         | 66.56" × 22.00" × 26.00"  | 24.00"                | 106            |  |  |
| VR-8925              | 70.00″         | 75.31" × 22.00" × 26.00"  | 24.00"                | 114            |  |  |
| VR-8926              | 78.75″         | 84.06" × 22.00" × 26.00"  | 24.00"                | 121            |  |  |

This incredibly value-packed cabinet rack offers ready-to-use capability, welded-together strength and sturdiness, and unlimited versatility, at an unbeatable cost. It will accept all standard Bud accessories including doors, shelves, casters, and levelers.

## **DESIGN FEATURES**

- EIA-310 compliant for 19" panel width equipment
- Integral, full height, front panel mounting rails
- · Provisions for additional fully adjustable panel mounting rails
- Large 10.00" square cable access in bottom
- Ventilated top accepts Bud #FN-1282 Exhaust Fan (page 16)
- Suggested 700# equipment load capacity (higher when used with optional adjustable panel mounting rails for 4-point equipment mounting)
- Other sizes and colors are available by request

#### **FINISH**

· Black Texture

## **ACCESSORIES**

Basic rack accepts many optional accessories including standard Economizer Cabinet Rack doors (mounted front or rear). When used with optional adjustable panel mounting rails, rack accepts all other standard Bud accessories. See pages 14–26 for more information.

|   | OPTIONAL ACCESSORIES |   |          |                           |  |  |  |  |
|---|----------------------|---|----------|---------------------------|--|--|--|--|
|   | Mounting Rails       | Steel   | Doors    | Econoglas Door w/Key Lock |  |  |  |  |
|   | Catalog<br>Number    | Catalog Catalog Number<br>Number Solid Louvered |          | Catalog<br>Number         |  |  |  |  |
|   | PMR-9452             | ER-16534  | ER-16594 | V-9765-L                  |  |  |  |  |
| ľ | PMR-9453             | ER-16535  | ER-16595 | V-9766-L                  |  |  |  |  |
|   | PMR-9454             | ER-16536  | ER-16596 | V-9767-L                  |  |  |  |  |

| TYP         | ICAL OPTIONAL ACCESSORIES         |  |
|-------------|-----------------------------------|--|
| Catalog No. | Description                       |  |
| RC-7758-PR  | Casters                           |  |
| RL-7771     | Leveler Kit                       |  |
| SH-2385*    | Shelf, Stationary, Ventilated     |  |
| 60-2381*    | Shelf, Stationary, Non-Ventilated |  |
| SH-2393*    | Shelf, Sliding, Ventilated        |  |
| SH-2389*    | Shelf, Sliding, Non-Ventilated    |  |
| POS-194-S   | Rack Mount Power Outlet Strip     |  |
| FN-1282     | Exhaust Fan                       |  |
| FT-1973     | Fan Tray - 3 Fans                 |  |
| FT-1976     | Fan Tray - 6 Fans                 |  |
| FT-1979     | Fan Tray - 9 Fans                 |  |
| PA-1101-BT  | 1-Panel                           |  |
| PA-1102-BT  | 2-Panel                           |  |
| PA-1103-BT  | 3-Panel                           |  |

<sup>\*</sup> Requires optional panel mounting rails

# **ECONOMIZER**



This high quality, low cost cabinet rack has a 19" panel width in both ventilated and non-ventilated versions.

#### **DESIGN FEATURES**

- Welded Frame: 14-gauge steel vertical rails. 16-gauge steel top and bottom.
   Uniquely designed, 16-gauge steel rail supports. Furnished complete with removable sides, rear door and one pair of panel mounting rails
- Panel Mounting Rails: 12-gauge steel. Fully adjustable, tapped #10-32 in front on EIA universal spacing. (Use #7346 screws - order separately.)
   Separate flange with .28" diameter holes provided for mounting accessories
- Side Panel: 20-gauge steel. Removable from outside for easy access
- Bottom: Pierced for RC-7758 casters, and with one 9.56" square hole and four 1.11" knockouts for cable access
- 1200# equipment load capacity
- 24" panel width cabinets available on special order

#### **FINISHES**

 Sand Texture (S), Royal Blue Texture (RB) and Black Texture (BT) are standard. Available in other Bud textured finishes at no extra cost.

## **VENTILATED FEATURES**

Cabinet sides and door feature ventilating louvers. Ventilated cabinet top has
a perforated area using .25" dia. holes on .31" staggered centers, inside a
9.69" dia. bolt circle. This provides a 58% open area. Holes provided for
mounting a 10.00" dia. exhaust fan (Bud Fan No. FN-1282.) See page 14.

# ECONOGLAS AND SEE-THRU DOORS

FOR ECONOMIZER, VALURACK, 60 AND 2000 SERIES UPRIGHT CABINET RACKS

| Econoglas Door (fits<br>Economizer and<br>ValuRacks) | See-Thru Door<br>(fits 60 and 2000<br>Series) |                       |                |
|--|---|-----------------------|----------------|
| Catalog<br>No.                                       | Catalog<br>No.                                | Panel Space<br>Height | Weight<br>Lbs. |
| V-9760-L   | V-9770-L                                      | 21.00"                | 6              |
| _  | V-9771-L                                      | 31.50″                | 8              |
| V-9763-L   | V-9772-L                                      | 42.00"                | 10             |
| V-9764-L   | V-9773-L                                      | 52.50"                | 12             |
| V-9765-L   | V-9774-L                                      | 61.25″                | 14             |
| V-9766-L   | V-9775-L                                      | 70.00"                | 16             |
| V-9767-L   | V-9776-L                                      | 78.75″                | 18             |

## **DESIGN FEATURES**

- Econoglas and See-Thru Doors
- Aluminum frame door with gasketed .18" thick smoke gray plastic insert. Can be used in place of normal steel door. Comes standard with keylock and in 19" panel width. Econoglas door is used with Economizer and ValuRack upright cabinet racks. See-Thru Door is used with 60 and 2000 Series upright cabinet racks.



# **ECONOMIZER**

| _ |                                     |                                 |                      |                        |                       |                       |                            |                |
|---|-------------------------------------|---------------------------------|----------------------|------------------------|-----------------------|-----------------------|----------------------------|----------------|
|   |                                     | ECON                            | OMIZER R             | ACKS – 19              | "PANEL V              | VIDTH                 |                            |                |
|   | Catalog<br>Number<br>Non-Ventilated | Catalog<br>Number<br>Ventilated | Panel<br>Space<br>PS | Outside<br>Height<br>A | Outside<br>Width<br>B | Outside<br>Depth<br>C | Clear Inside<br>Depth<br>D | Weight<br>Lbs. |
|   | ER-16502                            | ER-16602                        | 42.00"               | 47.31"                 | 22.00"                | 18.50"                | 17.00"                     | 110            |
|   | ER-16503                            | ER-16603                        | 52.50"               | 57.81"                 | 22.00"                | 18.50"                | 17.00"                     | 124            |
|   | ER-16504                            | ER-16604                        | 61.25"               | 66.56"                 | 22.00"                | 18.50"                | 17.00″                     | 139            |
|   | ER-16505                            | ER-16605                        | 70.00"               | 75.31″                 | 22.00"                | 18.50"                | 17.00″                     | 151            |
|   | ER-16506                            | ER-16606                        | 78.75"               | 84.06"                 | 22.00"                | 18.50"                | 17.00"                     | 163            |
|   | ER-16511                            |                                 | 21.00″               | 26.31"                 | 22.00"                | 25.50"                | 24.00"                     | 94             |
|   | ER-16512                            | ER-16612                        | 42.00"               | 47.31″                 | 22.00"                | 25.50"                | 24.00"                     | 128            |
|   | ER-16513                            | ER-16613                        | 52.50"               | 57.81″                 | 22.00"                | 25.50"                | 24.00"                     | 145            |
|   | ER-16514                            | ER-16614                        | 61.25"               | 66.56"                 | 22.00"                | 25.50"                | 24.00"                     | 162            |
|   | ER-16515                            | ER-16615                        | 70.00"               | 75.31″                 | 22.00"                | 25.50"                | 24.00"                     | 175            |
|   | ER-16516                            | ER-16616                        | 78.75"               | 84.06"                 | 22.00"                | 25.50"                | 24.00"                     | 189            |
|   | ER-16521                            |                                 | 21.00"               | 26.31″                 | 22.00"                | 30.75"                | 29.25"                     | 109            |
|   | ER-16522                            | ER-16622                        | 42.00"               | 47.31″                 | 22.00"                | 30.75"                | 29.25"                     | 143            |
|   | ER-16523                            | ER-16623                        | 52.50"               | 57.81″                 | 22.00"                | 30.75"                | 29.25"                     | 160            |
|   | ER-16524                            | ER-16624                        | 61.25″               | 66.56"                 | 22.00"                | 30.75"                | 29.25"                     | 180            |
|   | ER-16525                            | ER-16625                        | 70.00″               | 75.31″                 | 22.00"                | 30.75"                | 29.25"                     | 194            |
|   | ER-16526                            | ER-16626                        | 78.75″               | 84.06"                 | 22.00"                | 30.75"                | 29.25"                     | 209            |

For full dimensional information, see our Web site at www.budind.com.

| OPTIONAL ACCESSORIES – 19" PANEL WIDTH RACKS |                               |                           |  |  |  |  |  |  |
|--|-------------------------------|---------------------------|--|--|--|--|--|--|
| Fits<br>Panel Space                          | Mounting Rails<br>Catalog No. | Steel Door<br>Catalog No. | Econoglas Door<br>with Key Lock<br>Catalog No. | Louveredç<br>Steel Door<br>Catalog No. |  |  |  |  |
| 21.00"                                       | PMR-9448                      | ER-16531                  | V-9760-L                                       |  |  |  |  |  |
| 42.00"                                       | PMR-9450                      | ER-16532                  | V-9763-L                                       | ER-16592                               |  |  |  |  |
| 52.50"                                       | PMR-9451                      | ER-16533                  | V-9764-L                                       | ER-16593                               |  |  |  |  |
| 61.25"                                       | PMR-9452                      | ER-16534                  | V-9765-L                                       | ER-16594                               |  |  |  |  |
| 70.00″                                       | PMR-9453                      | ER-16535                  | V-9766-L                                       | ER-16595                               |  |  |  |  |
| 78.75"                                       | PMR-9454                      | ER-16536                  | V-9767-L                                       | ER-16596                               |  |  |  |  |

Leveler Kit: One pair of levelers with mounting brackets and all

mounting hardware. Leveler and caster cannot be used at the same location. Leveler Kit Catalog No.: RL-7770

Add-A-Rack System: Used to combine two or more racks into one integral system. Available in all sizes.

Aluminum framed, smoke gray plastic door that can be **Econoglas Door:** 

used in place of normal steel doors.

One pair of mounting rails is provided. Some accessories **Mounting Rails:** 

may require two sets of rails. Refer to accessory chart for

additional sets.

Rear door provided. Optional Econoglas and steel front Doors:

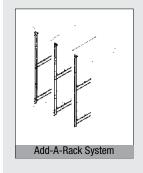
doors are available.

**Accessories:** The complete line of Bud standard accessories

are compatible with the Economizer Rack. See

pages 14-26.

# ADD-A-RACK SYSTEM

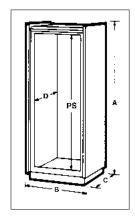


When it is desirable to develop a series of racks into an integral system, Add-A-Rack assemblies can be used to obtain the optimum width and, at the same time, reduce costs considerably.

Assembly consists of the welded frame, rear door, and one pair of panel mounting rails, that are used on the cabinet rack but are minus the side panels.

| OPTIONAL A                | OPTIONAL ACCESSORIES – ADD-A-RACK |                |  |  |  |  |  |  |
|---------------------------|-----------------------------------|----------------|--|--|--|--|--|--|
| Catalog No.<br>Non-Vented | Catalog No.<br>Vented             | Weight<br>Lbs. |  |  |  |  |  |  |
| ER-16552                  | ER-16652                          | 95             |  |  |  |  |  |  |
| ER-16553                  | ER-16653                          | 106            |  |  |  |  |  |  |
| ER-16554                  | ER-16654                          | 118            |  |  |  |  |  |  |
| ER-16555                  | ER-16655                          | 127            |  |  |  |  |  |  |
| ER-16556                  | ER-16656                          | 136            |  |  |  |  |  |  |
| ER-16561                  |                                   | 83             |  |  |  |  |  |  |
| ER-16562                  | ER-16662                          | 107            |  |  |  |  |  |  |
| ER-16563                  | ER-16663                          | 119            |  |  |  |  |  |  |
| ER-16564                  | ER-16664                          | 132            |  |  |  |  |  |  |
| ER-16565                  | ER-16665                          | 140            |  |  |  |  |  |  |
| ER-16566                  | ER-16666                          | 150            |  |  |  |  |  |  |
| ER-16571                  |                                   | 95             |  |  |  |  |  |  |
| ER-16572                  | ER-16672                          | 117            |  |  |  |  |  |  |
| ER-16573                  | ER-16673                          | 128            |  |  |  |  |  |  |
| ER-16574                  | ER-16674                          | 143            |  |  |  |  |  |  |
| ER-16575                  | ER-16675                          | 151            |  |  |  |  |  |  |
| ER-16576                  | ER-16676                          | 162            |  |  |  |  |  |  |

# **SERIES 2000**





|     | SERIES 2000 UPRIGHT CABINET RACKS |                        |                       |                      |                      |                           |                  |
|-----|-----------------------------------|------------------------|-----------------------|----------------------|----------------------|---------------------------|------------------|
|     | Catalog<br>No.*                   | Panel Space<br>(PS)    | Outside<br>Height (A) | Outside<br>Width (B) | Outside<br>Depth (C) | Clear Inside<br>Depth (D) | Weight<br>(Lbs.) |
|     | E-2000                            | 21.00"                 | 30.25"                | 24.19"               | 23.87"               | 20.5                      | 119              |
|     | E-2003                            | 42.00"                 | 51.25"                | 24.19"               | 23.87"               | 20.5                      | 168              |
|     | E-2004                            | 52.50"                 | 61.75″                | 24.19"               | 23.87"               | 20.5                      | 195              |
|     | E-2005                            | 61.25″                 | 70.50"                | 24.19"               | 23.87"               | 20.5                      | 216              |
|     | E-2006                            | 70.00″                 | 79.25"                | 24.19"               | 23.87"               | 20.5                      | 233              |
|     | E-2007                            | 78.75″                 | 88.00"                | 24.19"               | 23.87"               | 20.50"                    | 260              |
|     | E-2008                            | 21.00″                 | 30.25"                | 24.19"               | 27.37"               | 24.00"                    | 129              |
|     | E-2011                            | 42.00"                 | 51.25"                | 24.19"               | 27.37"               | 24.00"                    | 179              |
|     | E-2012                            | 52.50″                 | 61.75"                | 24.19"               | 27.37"               | 24.00"                    | 215              |
|     | E-2013                            | 61.25″                 | 70.50"                | 24.19"               | 27.37"               | 24.00"                    | 234              |
|     | E-2014                            | 70.00″                 | 79.25″                | 24.19"               | 27.37"               | 24.00"                    | 244              |
|     | E-2015                            | 78.75″                 | 88.00"                | 24.19"               | 27.37"               | 24.00"                    | 268              |
|     | E30-2000                          | 21.00″                 | 30.25"                | 24.19"               | 32.62"               | 29.25"                    | 150              |
|     | E30-2003                          | 42.00"                 | 51.25"                | 24.19"               | 32.62"               | 29.25"                    | 217              |
|     | E30-2004                          | 52.50″                 | 61.75"                | 24.19"               | 32.62"               | 29.25"                    | 248              |
|     | E30-2005                          | 61.25″                 | 70.50"                | 24.19"               | 32.62"               | 29.25"                    | 259              |
|     | E30-2006                          | 70.00″                 | 79.25″                | 24.19"               | 32.62"               | 29.25"                    | 303              |
|     | E30-2007                          | 78.75″                 | 88.00"                | 24.19"               | 32.62"               | 29.25″                    | 307              |
| *Su | pplied with plain                 | sides and plain rear o | door.                 |                      |                      |                           |                  |

Here are electronic enclosures that do more than house equipment. The sheer square lines of the Series 2000 and its symmetrical styling are the result of the experience and perception Bud designers have. All Series 2000 cabinet racks include welded frame, sides, top, and rear door.

## **DESIGN FEATURES**

- Anodized aluminum extrusion top trim
- All welded 14 gauge steel frame with "U" shaped 16 gauge steel panel mounting rail supports
- · Door, 20 gauge steel
- · Sides and top, 18 gauge steel
- Adjustable front and rear panel mounting rails tapped #10-32 on EIA universal spacing (use #7346 screws - order separately)
- Accommodates 19" wide EIA panels
- Bottom pierced for RC-7758 casters
- 1.109 inch diameter knockout holes in base
- 1200# equipment load capacity
- Ventilated version available upon request

#### **FINISHES**

- Gray Texture (GT) or Royal Blue Texture (RB)
- · Available in other Bud textured finishes at no extra cost


#### **ACCESSORIES**

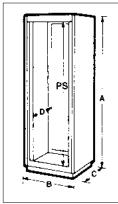
- See pages 14-26.
- 24" Panel Width Racks available on Special Order
- See page 4 for See-Thru Doors

## **BONUS FEATURES**

- Interiors are accessible from front and rear for easy installation and maintenance of components
- · Readily removable rear door
- Shipped completely assembled

# **SERIES 60**







### **FINISHES**

- Gray Texture (GT) or Royal Blue Texture (RB)
- Available in other Bud textured finishes at no extra cost

#### **ACCESSORIES**

- See pages 14-26
- 24" Panel Width Racks available on Special Order
- See page 4 for See-Thru Doors

These cabinet racks are proof of what Bud designers have striven for and achieved: Quality enclosures that enhance the function, appearance, and value of your products.

All Series 60 Cabinet Racks include welded frame, sides, top, and rear door.

#### **DESIGN FEATURES**

- All welded 14 gauge steel frame with "U" shaped 16 gauge steel panel mounting rail supports
- · Door, 20 gauge steel
- · Sides and top, 18 gauge steel
- Adjustable front and rear panel mounting rails tapped #10-32 on EIA universal spacing (use #7346 screws - order separately)
- Accommodates 19" wide EIA panels
- Bottom pierced for RC-7758 casters
- 1.109" diameter knockout holes in base
- 1200# equipment load capacity
- · Ventilated version available upon request

## **BONUS FEATURES**

- Interiors are accessible from front and rear for easy installation and maintenance of components
- · One door furnished. May be used on front or rear
- Add-A-Rack System used to combine two or more enclosures into one integral system (same as cabinet rack except w/o sides)

OPTIONAL ACCESSORIES

· Shipped completely assembled

|   |                |                     | SERIES 60 U           | PRIGHT CAB           | INET RACKS           | 5                         |                |
|---|----------------|---------------------|-----------------------|----------------------|----------------------|---------------------------|----------------|
|   | Catalog<br>No. | Panel<br>Space (PS) | Outside<br>Height (A) | Outside<br>Width (B) | Outside<br>Depth (C) | Clear Inside<br>Depth (D) | Weight<br>Lbs. |
|   | 60-2300        | 21.00"              | 29.62"                | 24.06"               | 22.00"               | 20.50"                    | 112            |
| - | 60-2301        | 31.50″              | 40.12"                | 24.06"               | 22.00"               | 20.50"                    | 137            |
|   | 60-2302        | 42.00"              | 50.62"                | 24.06"               | 22.00"               | 20.50"                    | 162            |
|   | 60-2303        | 52.50"              | 61.12"                | 24.06"               | 22.00"               | 20.50"                    | 189            |
|   | 60-2304        | 61.25"              | 69.87"                | 24.06"               | 22.00"               | 20.50"                    | 215            |
|   | 60-2305        | 70.00″              | 78.62"                | 24.06"               | 22.00"               | 20.50"                    | 227            |
|   | 60-2306        | 78.75"              | 87.37"                | 24.06"               | 22.00"               | 20.50"                    | 244            |
|   | 60-2307        | 21.00"              | 29.62"                | 24.06"               | 25.50"               | 24.00"                    | 123            |
|   | 60-2308        | 31.50″              | 40.12"                | 24.06"               | 25.50"               | 24.00"                    | 145            |
|   | 60-2309        | 42.00"              | 50.62"                | 24.06"               | 25.50"               | 24.00"                    | 170            |
|   | 60-2310        | 52.50"              | 61.12"                | 24.06"               | 25.50"               | 24.00"                    | 202            |
|   | 60-2311        | 61.25"              | 69.87"                | 24.06"               | 25.50"               | 24.00"                    | 216            |
|   | 60-2312        | 70.00″              | 78.62"                | 24.06"               | 25.50"               | 24.00"                    | 231            |
|   | 60-2313        | 78.75"              | 83.37"                | 24.06"               | 25.50"               | 24.00"                    | 263            |
|   | 30-2300        | 21.00"              | 29.62"                | 24.06"               | 30.75"               | 29.25"                    | 154            |
|   | 30-2301        | 31.50″              | 40.12"                | 24.06"               | 30.75"               | 29.25"                    | 174            |
|   | 30-2302        | 42.00"              | 50.62"                | 24.06"               | 30.75"               | 29.25"                    | 202            |
|   | 30-2303        | 52.50"              | 61.12"                | 24.06"               | 30.75″               | 29.25"                    | 225            |
|   | 30-2304        | 61.25"              | 69.87"                | 24.06"               | 30.75″               | 29.25"                    | 245            |
|   | 30-2305        | 70.00″              | 78.62"                | 24.06"               | 30.75″               | 29.25″                    | 268            |
|   | 30-2306        | 78.75″              | 87.37″                | 24.06″               | 30.75″               | 29.25″                    | 294            |

|   | UPTIONAL AGGESSURIES |                |                |                |  |  |  |  |
|---|----------------------|----------------|----------------|----------------|--|--|--|--|
|   | Front D              | Door           | Add-           | A-Rack         |  |  |  |  |
|   | Catalog<br>No.       | Weight<br>Lbs. | Catalog<br>No. | Weight<br>Lbs. |  |  |  |  |
|   | 60-2340              | 8              | 60-2500        | 92             |  |  |  |  |
|   | 60-2341              | 11.5           | 60-2501        | 113            |  |  |  |  |
|   | 60-2342              | 15.5           | 60-2502        | 115            |  |  |  |  |
|   | 60-2343              | 19             | 60-2503        | 145            |  |  |  |  |
|   | 60-2344              | 22.2           | 60-2504        | 148            |  |  |  |  |
|   | 60-2345              | 25.5           | 60-2505        | 152            |  |  |  |  |
|   | 60-2346              | 29             | 60-2506        | 158            |  |  |  |  |
|   | 60-2340              | 8              | 60-2507        | 109            |  |  |  |  |
|   | 60-2341              | 11.5           | 60-2508        | 130            |  |  |  |  |
|   | 60-2342              | 15.5           | 60-2509        | 132            |  |  |  |  |
|   | 60-2343              | 19             | 60-2510        | 162            |  |  |  |  |
| - | 60-2344              | 22.2           | 60-2511        | 165            |  |  |  |  |
| - | 60-2345              | 25.5           | 60-2512        | 169            |  |  |  |  |
|   | 60-2346              | 29             | 60-2513        | 175            |  |  |  |  |
|   | 60-2340              | 8              | 30-2500        | 133            |  |  |  |  |
|   | 60-2341              | 11.5           | 30-2501        | 155            |  |  |  |  |
|   | 60-2342              | 15.5           | 30-2502        | 182            |  |  |  |  |
| - | 60-2343              | 19             | 30-2503        | 207            |  |  |  |  |
|   | 60-2344              | 22.2           | 30-2504        | 230            |  |  |  |  |
|   | 60-2345              | 25.5           | 30-2505        | 250            |  |  |  |  |
|   | 60-2346              | 29             | 30-2506        | 269            |  |  |  |  |
|   |                      |                |                |                |  |  |  |  |

# 19"/23" EQUIPMENT CABINET RACKS



| Catalog No. | Panel Space         | Overall Dimensions<br>A × B × C | Max. Clear<br>Inside Depth<br>D | Weight<br>Lbs. |  |  |  |  |  |
|-------------|---------------------|---------------------------------|---------------------------------|----------------|--|--|--|--|--|
| DC-8010     | 78.75" × 19" or 23" | 84.06" × 27.00" × 30.75"        | 29.25"                          | 256            |  |  |  |  |  |

For full dimensional information, see our Web site at www.budind.com.

The Bud 19"/23" Equipment Cabinet Rack allows for the purchasing, stocking, and use of only one cabinet for all of your 19" and 23" panel width equipment installations. The unique panel mounting rail design allows the user to determine which panel width is required at the time of actual installation, eliminating expensive floor plans and equipment layouts to accommodate various cabinets for various equipment widths.

## **DESIGN FEATURES**

- Standard 84" high cabinet with 27" width and 30.75" overall depth
- 78.75" panel height with choice of either 19" or 23" panel width
- · Sturdy all-welded steel frame
- Four 4.00" diameter cable access ports in the top and one 9.56" square cable access hole in the bottom
- · Lockable ventilated front and rear doors
- Two pairs of L-shaped panel mounting rails that accept either M6 metric or #12-24 threaded cage nuts and screws (order separately: #851-DLH [M6 cage nut], #9621 [M6 screw], #307 [#12-24 cage nut], #9260 [#12-24 screw])
- Includes one #POS-194-S Surge Suppressed Power Outlet Strip
- 1200# equipment load capacity
- Accepts most Bud accessories (see pages 14-26)

#### FINISH

 Sand texture (S). Available in other Bud textured colors at no additional cost

# **TURNKEY**



| ORDERING INFORMATION |                   |       |                      |                        |                       |                       |                               |                |
|----------------------|-------------------|-------|----------------------|------------------------|-----------------------|-----------------------|-------------------------------|----------------|
|                      | Catalog<br>Number | Style | Panel<br>Space<br>PS | Outside<br>Height<br>A | Outside<br>Width<br>B | Outside<br>Depth<br>C | Clear<br>Inside<br>Depth<br>D | Weight<br>Lbs. |
|                      | DC-8002           | Α     | 70.00"               | 75.31"                 | 22.00"                | 25.50"                | 24.00"                        | 208            |
|                      | DC-8075           | В     | 70.00"               | 75.31″                 | 22.00"                | 25.50″                | 24.00"                        | 208            |
|                      | DC-8076           | В     | 78.75"               | 84.06"                 | 22.00"                | 25.50″                | 24.00"                        | 215            |
|                      | DC-8078           | В     | 78.75″               | 84.06"                 | 22.00″                | 30.75″                | 29.25″                        | 229            |

For full dimensional information, see our Web site at www.budind.com.

The Bud Turnkey Cabinet Assemblies will accommodate all of your requirements for housing electronic equipment in a secured environment. They come completely assembled for immediate use and accept all of Bud's standard accessories. For accessories see pages 14–26.

# **DESIGN FEATURES**

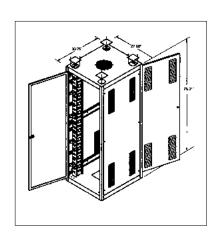
- Welded steel cabinet rack similar to Economizer with louvered side panels and rear door, ventilated top suitable for FN-1282 exhaust fan
- Accepts 19.00" EIA width panels
- 1200# equipment load capacity
- Four 4.00" diameter cable access holes in the top and one 9.56" square hole in the base
- · Installed Locking Econoglas front door
- Two pairs of installed full height panel mounting rails. (Use #7346 screws order separately)
- Style A includes two SH-2385 ventilated shelves
- Style B includes leveler kits

#### **FINISHES**

- Style A: Sand Texture (S), Black Texture (BT), and Royal Blue Texture (RB) are standard.
- Style B: Black Textured (BT) is standard
- Both styles are available in other Bud textured colors at no additional cost

CABINET ASSEMBLIES

# **DISTRIBUTION**





The Bud Communications Distribution Cabinet will fulfill your requirements for orderly and secure signal distribution. It comes completely assembled, ready for use and accepts all of Bud's standard accessories.

## **DESIGN FEATURES**

- Large 27.00" wide × 75.31" high × 30.75" overall depth ventilated cabinet with 19.00" × 70.00" EIA panel space
- Four 4.00" diameter cable access holes in the top and one 9.56" square hole in the base
- Two pairs of adjustable panel mounting rails (Use #7346 screws order separately)
- Easy to use adjustable cable management system
- Lockable steel rear and see-through Plexiglas front doors
- 1200# equipment load capacity

### **FINISH**

- Black Texture (BT) is standard.
- · Available in other Bud textured colors at no additional charge

| ORDERING INFORMATION |                 |                                 |                |  |  |  |
|----------------------|-----------------|---------------------------------|----------------|--|--|--|
| Catalog<br>Number    | Panel<br>Space  | Overall Dimensions<br>H × W × D | Weight<br>Lbs. |  |  |  |
| DC-8050              | 19.00" × 70.00" | 75.31″H × 27.00″W × 30.75″D     | 270            |  |  |  |

For full dimensional information, see our Web site at www.budind.com.