0.9mm low-profile, double action type





Typical Specifications

Items	Specifications
Rating (max.)	50mA 12V DC
Rating (min.)	10μA 1V DC
Initial contact resistance	100mΩ max.
Travel (mm)	1 st 0.25 All 0.4

■ Product Line

Product No.	Product No. Operating force		Operating life	Guide bosses	Minimum order unit (pcs.)			
T TOUGET NO.	Operating force	Operating direction	(5mA 5V DC)	Odide bosses	Japan	Export		
SKRNPAE010	1st 0.78N			Without				
SKRNPBE010	2nd 2.45N	.78N	30,000 cycles	With				
SKRNPCE010	1st 0.78N			Top puch	30,000 Cycles	VVICII	5.000	5.000
SKRNPDE010	2nd 1.57N				Without	5,000	3,000	
SKRNPEE010	1st 0.59N		100,000 cycles	Without				
SKRNPME010	2nd 1.57N	2nd 1.57N		With				

Packing Specifications

Taping

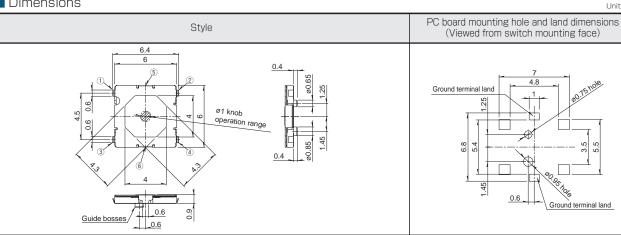
Num	ber of packages (Tape width	Export package	
1 reel	1 case / Japan	1 case / export packing	(mm)	measurements (mm)
5,000	50,000	50,000	12	395×395×205

Reel size

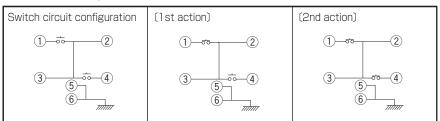
Note

For reels of 330mm diameter, please inquire.

Dimensions



■ Circuit Arrangement



Refer to P.235 for soldering conditions.

	Series	SKSD	SKRN	SKTA	SKSV	SKSW	SKTK	SKSG
	Photo			0	0		0	•
	Features	Double	l action		Compact size Low-profile		Long life	High operation force Compact size
	Water-proof	_	_	•	•	•	•	_
	Dustproof	_	_	•	•	•	•	_
	IP standard	_	_	67 equivalent	67 equivalent	67 equivalent 68 equivalent in some cases	67 equivalent	_
Operatii	Top push	•	•	•	•	•	•	•
direction		_	_	_	_	_	_	_
	W	4.1		2.6	2.8	3	5.9	3
Dimension (mm)		3.9	- □6	1.6	1.9	2	4	2.7
(11111)	Н	0.6	0.9	0.53	0.5	0.6	0.78	1.4
Operation force coverage	2N to 3N	for respect	evant pages ive product iptions		1	1	\$	1
	Travel (mm)		ant pages for uct descriptions	0.11	0.12	See the relevant pages for respective product descriptions	0.25	0.12
G	round terminal	•	•	_	_	_	_	0
Operatir	ng temperature range	-40℃ t	:o +90°C		-30°C t	:o +85°C		-40℃ to +85℃
А	utomotive use	_	_	_	_	_	_	•
	Life Cycle	* 2	*2	*3	*3	★3	* 2	* 2
	Rating (max.) (Resistive load)	50mA 12V DC						
Electrical	Rating (min.) (Resistive load)	10μA 1V DC						
performance	Insulation resistance			100N	MΩ min. 100V DC	1min.		
	Voltage proof	100V AC 1min.	250V AC 1min.			100V AC 1min.		
D 11:4 .	Vibration	10 to 55 to 10Hz/min., the amplitude is 1.5mm for all the frequencies, in the 3 direction of X, Y and Z for 2 hours respectively						
Durability	Lifetime	Shall be in accordance with individual specifications.						
	Cold	-40°C 96h						
Environmental performance	Dry heat				90℃ 96h			
	Damp heat			60°0	C, 90 to 95%RH	96h		

Sharp Feeling Type

Surface Mount

Notes

Type

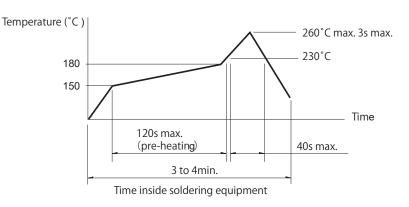
 $\ensuremath{\mathsf{H}}$: Height. The minimum dimension if there are variances.

^{1.} The automotive operating temperature range to be individually discussed upon request.

^{2.} lacktriangle Indicates applicability to all products in the series, while \bigcirc indicates applicability to some products in the series.

TACT Switch™ / Soldering Conditions

■ Condition for Reflow Available for Surface Mount Type. Temperature profile



Notes

- 1. Please confirm the specifications of our product for the detailed condition.
- 2. Soldering conditions differ depending on reflow soldering machines. Prior verification of soldering condition is highly recommended.

■ Conditions for Auto-dip

Available for Snap-in Type and Radial Type.

Items	Condition
Flux built-up	Mounting surface should not be exposed to flux
Preheating temperature	Ambient temperature of the soldered surface of PC board. 100°C max.
Preheating time	60s max.
Soldering temperature	260°C max.
Duration of immersion	5s max.
Number of soldering	2times max.

SKHH Series

Items	Condition
Flux built-up	Mounting surface should not be exposed to flux
Preheating temperature	Ambient temperature of the soldered surface of PC board. 110°C max.
Preheating time	60s max.
Soldering temperature	260°C max.
Duration of immersion	5s max.
Number of soldering	2times max.

SKHL Top Push Type, SKQJ Series

Items	Condition
Flux built-up	Mounting surface should not be exposed to flux
Preheating temperature	Ambient temperature of the soldered surface of PC board. 100℃ max.
Preheating time	45s max.
Soldering temperature	255℃ max.
Duration of immersion	5s max.
Number of soldering	2times max.

■ Manual Soldering

Items	Condition
Soldering temperature	350℃ max.
Duration of soldering	3s max.
Capacity of soldering iron	60W max.

SKHH, SKHW Series

Items	Condition
Soldering temperature	360℃ max.
Duration of soldering	3s max.
Capacity of soldering iron	60W max.

SKTD, SKTG, SKQJ, SKSN Series

Items	Condition
Soldering temperature	350℃ max.
Duration of soldering	3s max.
Capacity of soldering iron	20W max.

Notes

- 1. Prevent flux penetration from the top side of the TACT Switch TM .
- 2. Switch terminals and a PC board should not be coated with flux prior to soldering.
- 3. The second soldering should be done after the switch is stable with normal temperature.
- 4. Use the flux with a specific gravity of min 0.81.

(EC-19S-8 by TAMURA CORPORATION, or equivalents.)