Typical Specifications

Compact, double action type with width of 2.2mm





Items	Specifications
Rating (max.)	50mA 12V DC
Rating (min.)	10µA 1V DC
Initial contact resistance	500mΩ max.
Travel (mm)	1st 0.15 All 0.25
Protective structure *	IP67 equivalent

Product Line

Product No. Operating force Operating		Operating direction	Operating life (5mA 5V DC)	Minimum order unit (pcs.)		
		Operating direction		Japan	Export	
SKTCABE010	1st 0.6N 2nd 1.4N	Top push	70,000 cycles	23,000	23,000	

Packing Specifications

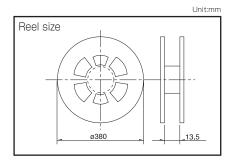
For reels of 330mm diameter, please inquire.

Taping

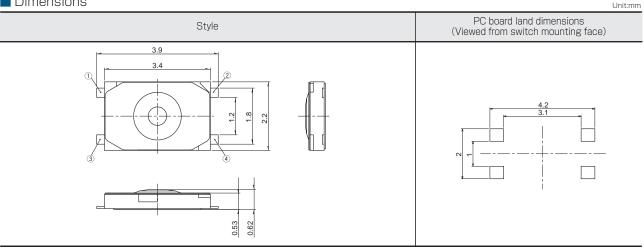
Note

_

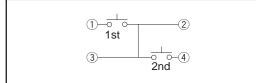
Number of packages (pcs.)			Tape width	Export package
1 reel	1 case / Japan 1 case / export packing		(mm)	measurements (mm)
23,000	230,000	230,000	12	395×395×205



Dimensions



Circuit Diagram



* Assumes the switch is left alone without being operated. Under the specified conditions, dust and water ingress with a significant impact on the switch's on-off function is prevented.

IP67 dust and water resistance is guaranteed for the switch alone and performance may not be guaranteed depending on the mounting conditions and usage.



TACT Switch™ List of Varieties

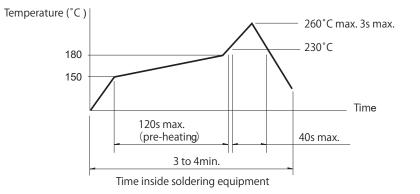
	Туре				Sharp Feeling Ty	·		
	Series	SKSH	SKRW	SKRM	SKRB	SKRR	SKQG	SKTC
	Photo	\diamond	\bigcirc	۲	۲	۲	-	
	Features		Low-	profile		Low-profile and long life	Low-profile	Double action
	Water-proof	_	_	_	_	_		•
	Dustproof	_	_	_	_	_	_	•
	IP standard	_	_	_	_	_	_	67 equivalent
Operatir	Top push	•	•	•	•	•	•	•
directio		_	_	_	_	_	_	_
	W	3.3				7.5		3.4
Dimensio (mm)	ons D	2.9	□3.7	□4.5	□4.8	7	□5.2	2.2
(11111)	Н	0.	35	0.4	0.55	0.6	1.5	0.62
Operatic force coverag	2N to 3N	Ţ	ţ	Ţ	ļ	\$		See the relevant page for respective product descriptions
	Travel (mm)	0	15	O.15	5/0.2	0.	25	See the relevant pages for respectiv product description
G	round terminal	_	_		_		_	
Operatin	g temperature range	−30℃ t	:o +85℃		–40°C to +85°	C	-40°C to +90°C	-30°C to +85°C
A	utomotive use	_	_	_	•	_	•	_
	Life Cycle		*3				**3	
	Rating (max.) (Resistive load)		1	1	50mA 12V DC)		1
Electrical	Rating (min.) (Resistive load)		10µA 1V DC					
performance	Insulation resistance			1001	1Ω min. 100V DC	C 1min.		
	Voltage proof			100V AC 1min			250V AC 1min.	100V AC 1mir
Durability	Vibration		10 to 55 to 10Hz/min., the amplitude is 1.5mm for all the frequencies, in the 3 direction of X, Y and Z for 2 hours respectively					
	Lifetime	Shall be in accordance with individual specifications.						
	Cold	-40°C 96h						
nvironmental performance	Dry heat	90°C 96h						
	Damp heat		1	601	C, 90 to 95%RH	l 96h	1	1
	Page	188	189	190	191	192	193	194
ACT Sw	itch [™] Soldering Cono itch [™] Cautions • • •	ditions · · · ·			D : Depth. H : Height.	The most outer di The most outer di The minimum dim	mension excludin ension if there ar	g terminal porti e variances. · · · · · 23

Notes
1. The automotive operating temperature range to be individually discussed upon request.

2. Indicates applicability to all products in the series.



Condition for Reflow Available for Surface Mount Type. Temperature profile



Notes

1. Please confirm the specifications of our product for the detailed condition.

2. Soldering conditions differ depending on reflow soldering machines.

Prior verification of soldering condition is highly recommended.

Conditions for Auto-dip

Available for Snap-in Type and Radial Type.

Items	Condition
Flux built-up	Mounting surface should not be exposed to flux
Preheating temperature	Ambient temperature of the soldered surface of PC board. 100°C max.
Preheating time	60s max.
Soldering temperature	260℃ max.
Duration of immersion	5s max.
Number of soldering	2times max.

SKHH Series

ltems	Condition
Flux built-up	Mounting surface should not be exposed to flux
Preheating temperature	Ambient temperature of the soldered surface of PC board. 110 $^\circ\!\mathrm{C}$ max.
Preheating time	60s max.
Soldering temperature	260°C max.
Duration of immersion	5s max.
Number of soldering	2times max.

SKHL Top Push Type, SKQJ Series

Items	Condition
Flux built-up	Mounting surface should not be exposed to flux
Preheating temperature	Ambient temperature of the soldered surface of PC board. 100°C max.
Preheating time	45s max.
Soldering temperature	255℃ max.
Duration of immersion	5s max.
Number of soldering	2times max.

Notes

1. Prevent flux penetration from the top side of the TACT SwitchTM.

2. Switch terminals and a PC board should not be coated with flux prior to soldering.

3. The second soldering should be done after the switch is stable with normal temperature.

4. Use the flux with a specific gravity of min 0.81.

(EC-195-8 by TAMURA CORPORATION, or equivalents.)

Manual Soldering

Items	Condition
Soldering temperature	350°C max.
Duration of soldering	3s max.
Capacity of soldering iron	60W max.

SKHH, SKHW Series

Items	Condition
Soldering temperature	360°C max.
Duration of soldering	3s max.
Capacity of soldering iron	60W max.

SKTD, SKTG, SKQJ, SKSN Series

Items	Condition
Soldering temperature	350°C max.
Duration of soldering	3s max.
Capacity of soldering iron	20W max.