
Phase Monitor Relays (3-Phase Monitors) provide cost-effective protection against premature equipment failure caused by voltage faults on 3-Phase systems (Wye or Delta). The SLU Series multi-mode phase monitoring relay, was designed for the convenience of electrician's, maintenance managers and engineers. A single SLU Phase Monitoring Relay can be easily adjusted for the voltage, imbalance percentage and time delay requirements to protect against unbalanced voltages or single phasing regardless of any regenerative voltages.

Both **DELTA** and **WYE** systems may be monitored. In Wye systems, connections to neutral are NOT required. The SLU-100 Series is UL Listed under UL File Number E55826.

NOTE: Not recommended for generator or variable frequency drive applications. Call technical support for application assistance.



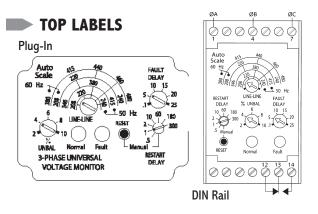
Universal Phase Monitor

SPECIFICATIONS				
AUTO RANGING	Frequency	Nominal Line-to-Line Voltages	Adjustable Range	
SCALES	60Hz	208, 220, 240, 380,	200-250	
		415, 440, 460, 480	360-500	
	50Hz	208, 220, 240	200-250	
		346, 380, 415	330-430	
VOLTAGE BAND	Drop-out	±10% of Range Setti		
	Pick-up	±7% of Range Settin	g (Under/Over)	
MAXIMUM VOLTAGE	550 VAC (Line-to-Line)			
PHASE SEQUENCE	ABC (Will Not Operate On CBA Sequence)			
POWER REQUIRED	90VA Max.			
PHASE	2% to 10%, Adjustable Drop-out			
UNBALANCE	Hysteresis	10% of Setting		
PHASE SHIFT	13° Drop-out, 12° Pick-up (Ø-Loss)			
FREQUENCY	50/60 Hz			
SHIFT	Drop-out	± 4%		
	Pick up	± 3%		
RESET	Automatic or Manual Mode			
RELAY OUTPUT	SPDT, 10A @ 240VAC Resistive, 1/2 HP @240VAC			
INDICATORS		Flashing	Continuous	
	Normal	Fault Delay Active	Relay	
	(Green LED)		Energized	
	Fault (Dad LED)	Restart Delay Active	Relay	
	(Red LED)		De-energized	
RESPONSE	Power Up	2.5 SEC Minimum		
	Fault Delay Severe Fault	.1 to 25 SEC., Adjusta		
	Severe raun	t 100mS (Phase-Loss, Phase Reversal)	Unbalance of	
	Restart	0.5 to 300 S, Adjusta	ble (Auto Reset)	
TEMPERATURE	Operate	32° to 131°F (0° to -	+55°C)	
RATINGS	Storage	-49° to 185°F (-45°		
REPEAT ACCURACY				
TERMINALS (DIN)	Slotted Scre	w Terminal Clamps, 12AW	G Max.	
ENCLOSURE	Style "A"	LEXAN® Dust Cover		
	DIN	35mm DIN Rail, 14 Te		
		Polycarbonate Housin	g	

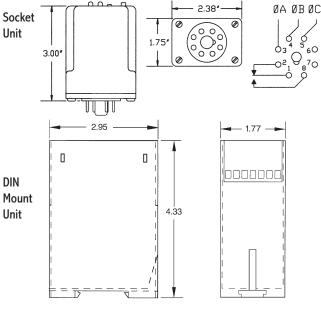
ORDERING INFORMATION

496Y

MODEL NUMBER	DESCRIPTION
SLU-100-ASA	Universal Phase Monitor
SLU-100-ASD	Din Rail Mount Universal Phase Monitor



DIMENSIONS (INCHES)



0.35 to 0.5 lbs.

WEIGHT