TIME DELAY RELAYS



Off-Delay DIP Switch TDR

SPECIFICATIONS


TIME DELAY RANGE

TIME DELAY R	ANGE				
Α	0.1 to 102.3 SEC in 0.1 SEC Increments				
В	1.0 to 1,023 SEC in 1.0 SEC Increments				
C	10 to 10,230 SEC in 10 SEC Increments				
D	0.1 to 102.3 MIN in 0.1 MIN Increments				
E	1.0 to 1,023 MIN in 1.0 MIN Increments				
OUTPUT	SPDT 10 A @ 250 VAC or 24 VDC, resistive				
RATING	DPDT 5 A @ 240 VAC				
ACCURACY	Setting $\pm 2\%$ or ± 50 mSEC; whichever is				
	greater				
	Repeat $\pm 0.1\%$ or ± 8.3 mSEC; whichever				
	is greater				
RESET TIMES	Before Time Out 100 mSEC				
	After Time Out 50 mSEC				
SUPPLY	12, 24, 48, 120 or 240 VAC,				
VOLTAGE	50/60 Hz; or DC; ±10%				
FALSE TRANSF	ER No				
REVERSE	Yes				
POLARITY					
PROTECTED					
POWER	3 VA, approximately				
REQUIRED					
DUTY CYCLE	Continuous				
TEMPERATURE	Operate 32° to 131°F (0° to +55°C)				
RATING	Storage -49° to 185°F (-45° to +85°C)				
LIFE	Mechanical 10 million operations, minimum				
EXPECTANCY	Electrical 100,000 Operations @ rated				
	load				
INDICATORS	LED glows when relay is energized.				
ISOLATION	1,500 volts, input/output				
WEIGHT	0.4 lbs.				

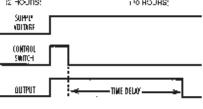
OPERATION

Supply voltage is continuously applied to the input. An external isolated switch between pins 5 and 6 controls the timer. When closed, the relay energizes. Opening the switch initiates the delay period. Upon completion of the delay period, the relay de-energizes. If the control switch recloses during the delay period, the relay remains energized and the timer resets to zero. NOTE: The TBD Series is available in an 8-pin SPDT and an 11-pin DPDT configuration.

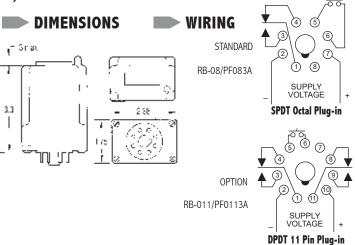
DIP SWITCH OPERATION



Digital selection of the time delay is accomplished by the use of ten (10) binary switches, each marked with a time increment. The time periods, of which there are



five (5) ranges, represented by each switch in the ON position is added together to obtain the desired time delay. No more trial-by-error adjustments.



MODEL NUMBER

MODEL NUMBER TBD				A	
CONTROL VOLTAGE					
12 Volts DC	12	D			
24 Volts AC/DC	24	Α			
48 Volts DC	48	D			
120 Volts AC/DC	120	Α			
240 Volts AC	240	Α			
TIME DELAY RANGE					
0.1 to 102.3 SEC in 0.1 SEC Increments					
1.0 to 1,023 SEC in 1.0 SEC Increments					
10 to 10,230 SEC in 10 SEC Increments					
0.1 to 102.3 MIN in 0.1 MIN Increments					
1.0 to 1,023 MIN in 1.0 MIN Increments E					
HOUSING A					
OPTION					
DPDT, 5 Amps @120 VAC,11-Pin					

Automatic Timing & Controls 800.727.5646 automatictiming.com