



Flasher Relay Output

## **SPECIFICATIONS**

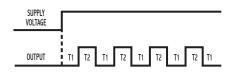
#### **TIMING RANGES**

Virtually unlimited. See page 77 for standard ranges available.

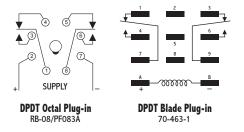
Tange.	s available.						
	DPDT, 10 A @ 250 VAC or 24 VDC, resistive; 211 VA @ 120 VAC, inductive						
MATING	ZTT VA W TZO VAC, Illuuctive						
DUTY	50%						
CYCLE							
SUPPLY	24 or 120 VAC or VDC, 50/60 Hz; ±10%						
VOLTAGE							
FALSE TRANSFE	R No						
REVERSE	Yes						
POLARITY PROTECTED							
POWER CONSUMPTION	3 watts (approximately)						
TEMPERATURE	Operate	32° to 131°F (0° to +55°C)					
RATING	Storage	-49° to 185°F (-45° to +85°C)					
LIFE EXPECTAN	CY Mechanical	10 million operations (minimum)					
	Electrical	100,000 operations					
		@ rated load					
WEIGHT	5.6 oz.						

#### **OPERATION**

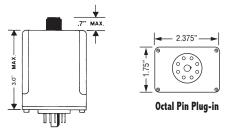
When power is applied to the input, the OFF time begins. Upon completion of the OFF time, the relay energizes and the ON time begins. Upon completion of the ON time, the relay de-energizes and one cycle is complete. This OFF/ON cycling continues until the voltage is removed from the input. THE OFF TIME ALWAYS EQUALS THE ON TIME.



# **WIRING**



# **DIMENSIONS** (INCHES)



### **MODEL NUMBER**

MODEL NUMBER	TDL		A			
SUPPLY VOLTAGE						
24 VAC or DC		24				
110/120 VAC or DC		120				
TYPE OF OPERATION						
Knob Adjustable						
Lock Nut Adjustable L						
Fixed						
ENCLOSURE STYLE						
8-pin octal plug-in					Α	
Blade plug-in					В	
DELAY PERIOD						
See page 82 for standard ranges available						

Example: TDL-120-ALA-300—Flasher, 120 Volts AC or DC, lock nut adjustable from 3 to 300 seconds, 8-pin octal plug-in, UL recognized.