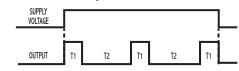


Repeat Cycle ON-Time

First Solid-State Output

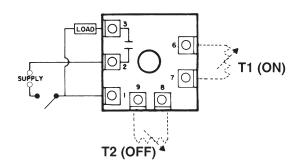
OPERATION

Application of voltage to the input of the timer energizes the load and initiates the ON time. Upon completion of the ON time, the load deenergizes and the OFF time begins. Upon completion of the OFF time, the load energizes and one cycle is completed. This ON/OFF cycling continues until voltage is removed from the input. The ON/OFF time periods are independently adjustable.



WIRING

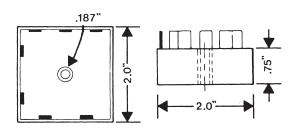
US



SPECIFICATIONS

TIMING	Virtually unlimited.					
RANGES	See page 77 for standard ranges available.					
OUTPUT RATING	Solid-state, SPST-N.O. 1 amp resistive; 1 amp 25VA @ 24VAC 1 amp 125VA @ 120VAC .5 amp 125VA @ 240 VAC					
TIMING	Minimum Setting +0 – 20%					
TOLERANCES	Maximum Setting ±10%					
REPEATABILITY	1% maximum; no first cycle effect					
RESET TIMES	Before Time Out 100 mSEC					
	After Time Out 50 mSEC					
RECYCLE TIME	40 mSEC					
SUPPLY VOLTAGE	E 24, 120, or 240 VAC, 50/60 Hz; ±10%					
FALSE TRANSFER	K No					
DUTY CYCLE	Continuous					
ENCLOSURE	Surface mounted; totally encapsulated with a high quality epoxy for environmental protection.					
TEMPERATURE	Operate 32° to 131°F (0° to +55°C)					
RATING	Storage -49° to 185°F (-45° to +85°C)					
TERMINATIONS	1/4" quick disconnect terminals					
WEIGHT	NET: 1.28 oz Shipping: 1.6 oz.					

DIMENSIONS (INCHES)



MODEL NUMBER

MODEL NUMBER TSG		Α		C	
SUPPLY VOLTAGE					
24 VAC	24				
120 VAC	120				
240 VAC	240				
TYPE OF OPERATION					
Fixed					
External Resistor Adjustable;					
See page 82 for resistor selection.					
DELAY PERIOD					
See page 82 for standard ranges available					

Example: TSG-24-ARC-300—Repeat cycle, 24 VAC, external resistor adjustable from 3 to 300 seconds, UL recognizable.