

Features

- Switching capacity up to 30A
- Small size and light weight
- Suitable for automobile and lamp accessories



Contact Data*

Contact Arrangement	1A = SPST N.O.
Contact Rating	20A @ 14VDC N.O. 30A @ 14VDC N.O.
Contact Resistance	≤ 50 milliohms initial
Contact Material	AgSnO ₂

Maximum Switching Power	280W
Maximum Switching Voltage	75VDC
Maximum Switching Current	30A

Coil Data*

	oltage DC	Coil Resistance Ω +/- 10%	Pick Up Voltage VDC (max) 70% of rated	Release Voltage VDC (min) 10% of rated	Coil Power W	Operate Time ms	Release Time ms
Rated	Max	.96W	voltage	voltage			
12	15.6	150	9.0	1.2	- 0.96 ≤10	≤5	
24	31.2	600	18.0	2.4			

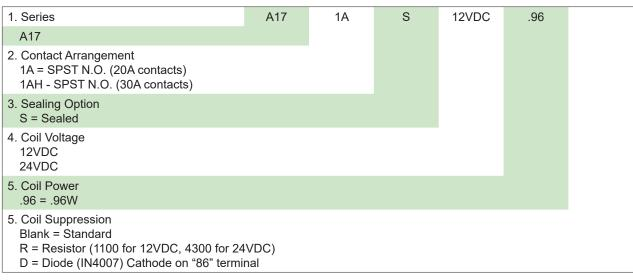
General Data*

Electrical Life @ rated load	100K cycles, average		
Mechanical Life	10M cycles, average		
Insulation Resistance	100M Ω min. @ 500VDC initial		
Dielectric Strength, Coil to Contact	750V rms min. @ sea level initial		
Contact to Contact	5000V rms min. @ sea level initial		
Shock Resistance	98m/s² for 11 ms		
Vibration Resistance	1.5mm double amplitude 10~55Hz		
Operating Temperature	-40°C to +125°C		
Storage Temperature	-40°C to +125°C		
Solderability	260°C for 5 s		
Weight	13g		

^{*} Values can change due to the switching frequency, desired reliability levels, environmental conditions and in-rush load levels. It is recommended to test actual load conditions for the application. It is the user's responsibility to determine the performance suitability for their specific application. The use of any coil voltage less than the rated coil voltage may compromise the operation of the relay.

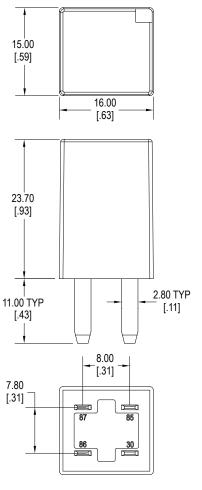


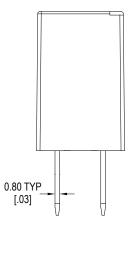
Ordering Information



Dimensions







Schematics & PC Layouts

Bottom Views

