

Email: sales@infitec.com

FEATURES

- Microcontroller Based Circuitry
- Accumulates 1 to 15 Coins
- Multiple Time Delay Selection
- Dual Control: No Interfacing Totalizer and Timer
- Encapsulated to Withstand Harshest Environment
- 0.5% Repeat Accuracy
- Contacts Rated Up To 20 amps 2HP @ 240 VAC
- UL and cUL Recognized

SPECIFICATIONS

1. Time Delay

- 1.1 Range: 2 Ranges Available (See Ordering Information) 1.2 Adjustment: Knob Adjust 1-5 Minutes
- Dip Switch Adjust 1-1023 Seconds 1.3 Repeat Accuracy: ±0.5% Under Fixed Conditions
- 1.4 Setting accuracy: Knob ±5%
 - Binary DIP Switch ±1%
- 1.5 Recycle time: 500 milliseconds
- 1.6 Time Delay vs. Voltage and Temperature: ± 2%

2. Input

- 2.1 Operating Voltage: 24, 120, 230 & 24/120 VAC (See Ordering Information)
- 2.2 Tolerance: ±20% of Nominal
- 2.3 Frequency: 50-60 Hertz

3. Output

- 3.1 Type: High Power Electromechanical Relay
- 3.2 Form: SPST, N.O. Non-Isolated
- 3.3 Rating: 20 Amperes, 1HP @ 120 VAC, 2HP @ 240 VAC
- 3.4 Life: Electrical Full Load 100,000 Operations Mechanical - 1,000,000 Operations

4. Count Functions.

- 4.1 Switch Type: Mechanical or Electronic (counts on closure of switch, consult factory for proper connections to electronic switches)
- 4.2 Minimum Switch Closure Time: 25 milliseconds
- 4.3 Minimum Switch Open Time (between closures): 20 milliseconds minimum
- 4.4 Count Range: 1 to 15 switch closures
- 4.5 Count Adjustment: 4 position Binary DIP switch

5. Protection

- 5.1 Transient: Movistor Protected to 10 Joules
- 5.2 Dielectric Breakdown: 1500 Volts RMS Minimum

6. Mechanical

6.1 Mounting: End Mounting Ears #8 Screw Clearance (2 Places)6.2 Termination: (6) #6 Screw Terminals

7. Environmental

- 7.1 Operating Temperature: -20°C to +80°C
- 7.2 Storage Temperature: -30°C to +85°C
- 7.3 Humidity: 95% Relative Non-Condensing

ASCR SERIES ENCAPSULATED TOTALIZER/TIMER



8. Impulse Counter Output

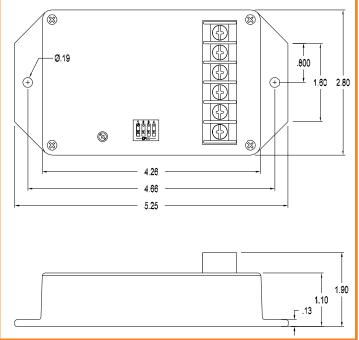
- 8.1 Type: Solid State
- 8.2 Form: SPST, N.O.
- 8.3 Rating: 100 Milliamperes Maximum

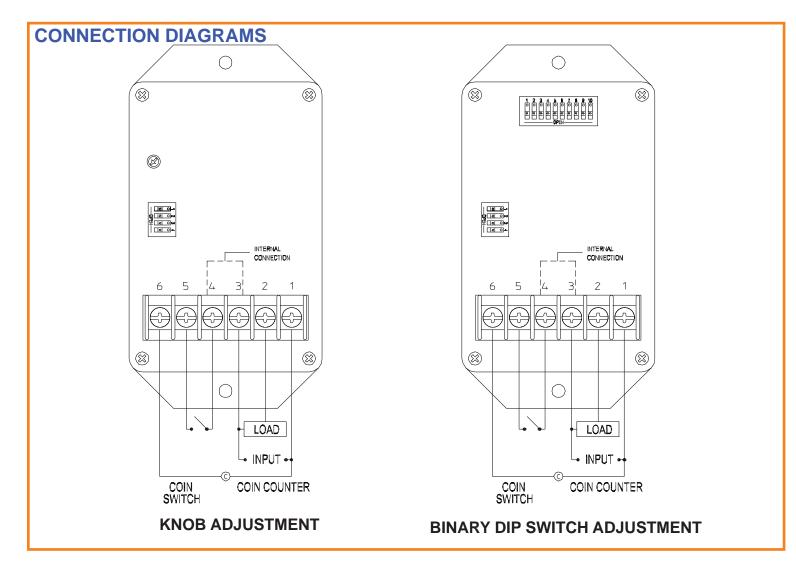
NOTE: Impulse counter must be rated at 6VA max. and must operate on same voltage as timer.

MODE OF OPERATION TOTALIZER/TIMER

Power is applied to the unit at all times prior to and during timing. Coin switch closures are counted until their total equals the dip switch setting. In addition, each time a coin switch closure is counted, the impulse counter output provides a pulse to increment an external impulse counter. At this point the output contact transfers and the time delay begins. Upon completion of the pre-selected time delay the output contact reverts to its original position and the control resets. Removal and re-application of input power will reset the control.

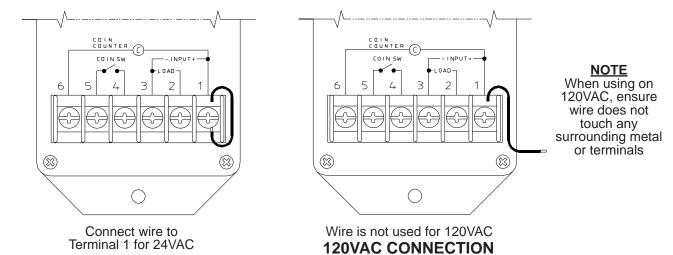
DIMENSIONS





INPUT VOLTAGE OPTION 8 - 24/120VAC

24VAC CONNECTION



ORDERING INFORMATION			
SERIES	INPUT VOLTAGE	ADJUSTMENT	CANCEL BUTTON
ASCR	4 - 24 VAC 5 - 120 VAC 6 - 230 VAC 8 - 24/120 VAC	0 - Knob (1 to 5 Minutes)	N/A
		4 - Binary Dip Switch (1 to 1023 Seconds)	с