# **MULTI-FUNCTION | MULTI-RANGE**





- Push-button thumbwheels for digital-setting of time delay & selection of function
- 10 field-selectable functions in one unit
- 10ms to 9,990 Hours programmable timing range
- Universal 24-240V AC/DC input voltage
- LCD display
- Panel, track or surface mounting
- 1/16 DIN style case (comes with panel-mounting adapter)
- 5A SPDT output contacts





Better. By Design.

800.238.7474 WWW.MACROMATIC.COM SALES@MACROMATIC.COM

MULTI-	INPUT	CATALOG	WIRING/
FUNCTION	VOLTAGE	NUMBER	SOCKETS ■
10 FIELD-	24-240V AC 50/60Hz	TAD1U	SEE
SELECTABLE	& 24-240V DC		DIAGRAMS
FUNCTIONS●	8 Pin Octal		NEXT PAGE

- Functions Include: On Delay (2 Versions), Interval, Flicker [Flasher] (2 Versions), One Shot Out Flicker [Delayed Interval/Pulse], Off Delay, On/Off Delay, Interval Delay [Single Shot] & Integration Time [Accumulative On Delay] See "Definitions of Timing Functions".
- See below for Sockets & Accessories.

### **Application Data**

Voltage Tolerance:

±10% of rated voltage

Load (Burden):

Less than 2.5 VA

#### **Repeat Accuracy:**

±0.01%, ±0.05 seconds (includes variation due to voltage and temperature changes)

**Recycle Time:** 

0.2 seconds maximum

#### **Temperature:**

Operating: -10° to 55°C (14° to 131°F) Storage: -40° to 85°C (-40° to 185°F)

## **SOCKETS & ACCESSORIES**

LCD Display: Shows time remaining in both digit & bar graph form--also shows relay status & time base. In addition, a switch on the bottom of the unit allows choice of timing up or timing down display.

#### **Output Contacts:**

5A SPDT Resistive @ 250V AC

#### Life:

Mechanical: 10,000,000 operations Full Load: 100,000 operations

#### Approvals:



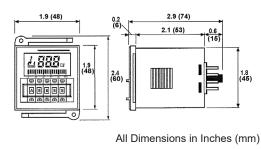


45 +0.6

	PRODUCT
DESCRIPTION	NUMBER
8 Pin Octal Socket	70169-D�
8 Pin Octal Socket (Back Mounting)	SR6P-M08G
Panel-Mounting Adaptor	Included

For Surface or Track Mounting-See Sockets & Accessories for additional information

# DIMENSIONS





SR6P-M08G

Min. 53

Min. 62


PANEL CUTOUT

 $45^{+0.6}_{-0}$ 

800.238.7474 | www.magromatic.com | sales@magromatic.com

# DEFINITION OF TIMING FUNCTIONS Digital-Set | TAD Series

### Functions for TAD1U



NOTE: Timing is paused when the INHIBIT signal is ON during a timing cycle and resumes when it is OFF.

#### **TAD1U All Functions**

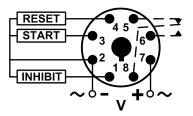


DIAGRAM 171