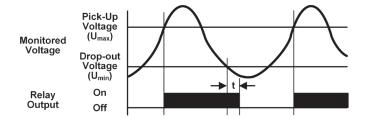
OVER/UNDER VOLTAGE | FIXED TIME DELAY & DROP-OUT

12-480V | VMP SERIES

Over/Under Voltage Relays provide protection to equipment where an over or under voltage condition is potentially damaging. They are designed to energize when the operating voltage reaches a preset value and drop-out when the operating voltage drops to a level below the preset value.

The pick-up voltage setting (Umax) is user-adjustable across the full range as shown in the table below. The VMP Series has a drop-out voltage setting (Umin) fixed at 95% of the pick-up voltage setting (an adjustable drop-out setting of 75-95% of the pick-up setting is available on the VAKP Series). The relay energizes (and the LED is Red) when the monitored voltage is above the pick-up setting for a period longer than the fixed pick-up time delay of 0.5 seconds. The relay de-energizes (and the LED is Green) when the monitored voltage is below the drop-out setting for a period longer than the drop-out time delay (t), which is fixed at 0.5 seconds.

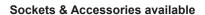


Adjustable Pick-Up, Fixed Drop-Out Settings* Fixed Time Delay on Drop-out at 0.5 Seconds

NOMINAL VOLTAGE	PICK-UP VOLTAGE (UMAX)	DROP-OUT* VOLTAGE (UMIN)	PRODUCT NUMBER	WIRING/ SOCKET
12V DC	9-15V DC	7-14V DC	VMP012D	8 Pin Octal 70169-D Y 4 5 6 16 7 MONITORED VOLTAGE DIAGRAM 214
24V DC	18-30V DC	14-28V DC	VMP024D	
48V DC	36-60V DC	27-57V DC	VMP048D	
110V DC	83-138V DC	62-130V DC	VMP110D	
120V AC	90-150V AC	68-142V AC	VMP120A	8 Pin Octal 70169-D 70169-D 70169-D 70169-D 70170RED 7017
240V AC	180-300V AC	135-285V AC	VMP240AX	
240V AC	180-300V AC	135-285V AC	VMP240A	8 Pin Octal 70169-D 4 5 6 2 1 8 MONITORED VOLTAGE DIAGRAM 150
480V AC	360-600V AC	270-570V AC	VMP480A ▲	

Drop-out Voltage is fixed at 95% of the adjusted Pick-up Setting.

Requires a 600V-rated socket







12-120V

240-480V

- Monitors AC single phase and DC voltages
- True RMS voltage measurement ensures more accurate sensing
- Wide range of user-adjustable pick-up voltages
- Fixed time delay on drop-out of 0.5 seconds
- LED indicates output relay status
- Pilot duty rating
- Compact plug-in case utilizing industry standard 8 pin octal socket



appropriate socket



Better. By Design.

800.238.7474 WWW.MACROMATIC.COM

OVER/UNDER VOLTAGE

12-480V | VMP & VAKP SERIES

OPERATING MODES

These relays can be used as either overvoltage or undervoltage relays, depending on the output contact used:

Overvoltage Relay

Provides protection to equipment that cannot handle excess voltages. Uses a normally closed contact (N.C.). As long as the monitored voltage remains below the maximum voltage the equipment can withstand U_{max} , the relay remains de-energized and the N.C. contact remains closed, keeping the load energized. If the operating voltage increases beyond the maximum rating of the equipment, the relay energizes and the N.C. contact opens, turning off the load. When the voltage falls below the U_{min} (hysteresis), the relay de-energizes and the N.C. contact re-closes, turning on the load.

Undervoltage Relay

Provides protection to equipment that is required to operate above a certain minimum voltage. Uses a normally open contact (N.O.). As long as the monitored voltage is above the minimum value required (U_{max}), the relay will energize and the N.O. contact closes, turning on the load. If the voltage drops below the U_{min} Setting (the minimum voltage required minus the hysteresis), the relay will de-energize and the N.O. contact will re-open, turning off the load.

APPLICATION DATA

Voltage Tolerance:

±50% of nominal AC (50-60Hz, ±5%) or DC voltage No separate input voltage required since unit is powered by monitored voltage.

Load (Burden): Less than 2VA (12-120V); 30VA (240V & 480V)

Voltage Settings:

Pick-up (U_{max}): Adjustable across full range as shown in

the product selection table

Drop-out (Umin): Fixed at 95% of pick-up setting (VMP)

Adjustable from 75-95% of pick-up setting (VAKP)

Setting Accuracy: Maximum Setting (Adjustable): +5%, -0%

Minimum Setting (Adjustable): +0%, -50%

Fixed Voltage Setting: ±2%

Repeatability: <1%

Sensing Accuracy: Constant conditions within specifications: ±2%

Variable conditions within specifications: <u>+</u>5%

(percent base on nominal voltage)

Temperature: Operating: -28° to 65°C (-18° to 149°F)

Storage: -40° to 85°C (-40° to 185°F)

Output Contacts:

(All except VMP240AX): 10A @ 240V AC, 7A @ 30V DC,

1/4HP @ 120/240V AC, C300

(VMP240AX): 5A @ 277V AC, 5A @ 30V DC, 1/3HP @

120/240V AC, B300 Pilot Duty

Life

Mechanical: 10,000,000 operations Full Load: 100,000 operations

Response Times:

Restart: 1 second (240 & 480V only)

Pick-up: 0.5 Seconds

Drop-out (t): 0.5 Seconds (VMP Series);

Adjustable 0.1 - 10 Seconds (VAKP Series)

Indicator LED: Red when Relay is energized; Green when

Relay is Off.

Transient Protection:

2000V per IEC 61000-4-5 Level 3 (±2kV)

Reset: Automatic

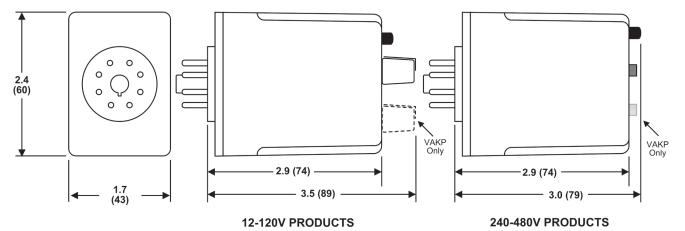
Approvals:







DIMENSIONS



All Dimensions in Inches (Millimeters)