



# www.SunLEDusa.com

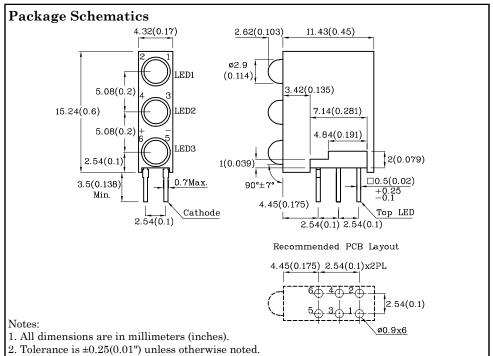
#### **Features**

- Housing material: Type 66 Nylon
- Black casing provides superior contrast
- Housing UL rating: 94V-0
- Reliable & robust
- Custom color combinations available
- RoHS Compliant

Dec 07,2020







3. Specifications are subject to change without notice.

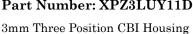
Absolute Maximum Ratings ( $T_A=25$ °C)		Yellow (GaAsP/GaP)	Unit	
Reverse Voltage	$V_{\mathrm{R}}$	5	V	
Forward Current	$I_{\mathrm{F}}$	30	mA	
Forward Current (Peak) 1/10 Duty Cycle 0.1ms Pulse Width	$i_{\mathrm{FS}}$	140	mA	
Power Dissipation	$P_{D}$	75	mW	
Operating Temperature	T <sub>A</sub> -40 ~ +85		°a	
Storage Temperature	Tstg	-40 ~ +85	°C	
Lead Solder Temperature [2mm Below Package Base]	260°C For 3 Seconds			
Lead Solder Temperature [5mm Below Package Base]	260°C For 5 Seconds			

A Relative Humidity between 40% and 60% is recommended in ESD-protected work areas to reduce static build up during assembly process (Reference JEDEC/JESD625-A and JEDEC/J-STD-033)

Operating Characteristics (T <sub>A</sub> =25°C)	Yellow (GaAsP/GaP)	Unit	
Forward Voltage (Typ.) (I <sub>F</sub> =10mA)	$V_{\mathrm{F}}$	1.95	V
Forward Voltage (Max.) (I <sub>F</sub> =10mA)	$V_{\mathrm{F}}$	2.4	V
Reverse Current (Max.) $(V_R=5V)$	$I_R$	10	μА
Wavelength of Peak Emission CIE127-2007* (Typ.) (I <sub>F</sub> =10mA)	λΡ	590*	nm
Wavelength of Dominant Emission CIE127-2007* (Typ.) (I <sub>F</sub> =10mA)	λD	588*	nm
Spectral Line Full Width At Half-Maximum (Typ.) (I <sub>F</sub> =10mA)	Δλ	35	nm
Capacitance (Typ.) (V <sub>F</sub> =0V, f=1MHz)	С	20	pF

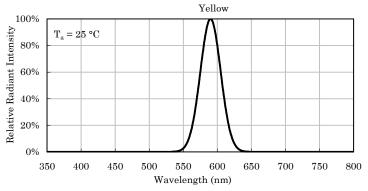
Part Number	Emitting Color	Emitting Material	Lens-color	$\begin{array}{c} Luminous\ Intensity\\ CIE127-2007*\\ (I_F=10mA)\\ mcd \end{array}$		Wavelength CIE127-2007* nm λP	Viewing Angle 20 1/2
				min.	typ.		
XPZ3LUY11D	Yellow	GaAsP/GaP	Yellow Diffused	8*	14*	590*	50°

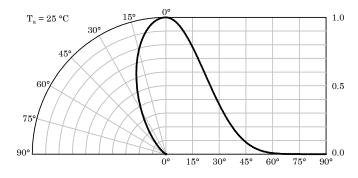
<sup>\*</sup>Luminous intensity value and wavelength are in accordance with CIE127-2007 standards.







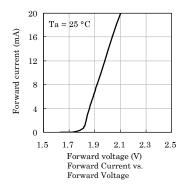


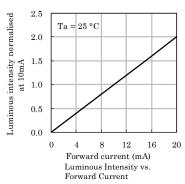


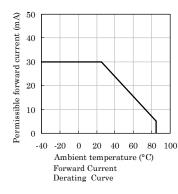
Relative Intensity Vs. CIE Wavelength

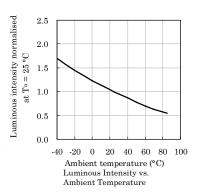
Spatial Distribution

#### **❖** Yellow

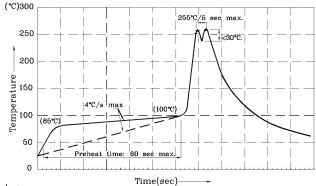








Wave Soldering Profile For Thru-Hole Products (Pb-Free Components)



Notes:

1.Recommend pre-heat temperature of 105°C or less (as measured with a thermocouple attached to the LED pins) prior to immersion in the solder wave with a maximum solder bath temperature of 260°C 2.Peak wave soldering temperature between 245°C ~ 255°C for 3 sec

(5 sec max).

3.Do not apply stress to the epoxy resin while the temperature is above  $85\,^\circ\text{C}.$  4.Fixtures should not incur stress on the component when mounting and

during soldering process. 5.SAC 305 solder alloy is recommended.

6. No more than one wave soldering pass

### Remarks:

If special sorting is required (e.g. binning based on forward voltage, luminous intensity / luminous flux, or wavelength),

the typical accuracy of the sorting process is as follows:

1. Wavelength: +/-1nm

2. Luminous Intensity / Luminous Flux: +/-15%

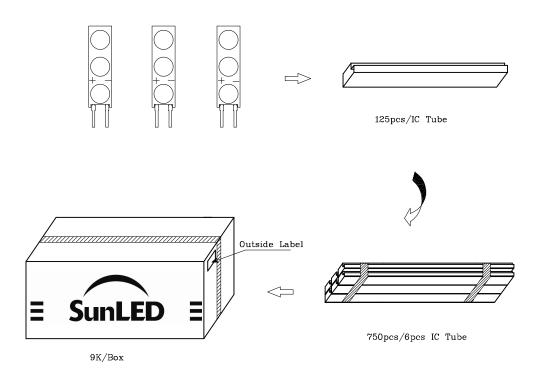
3. Forward Voltage: +/-0.1V


Note: Accuracy may depend on the sorting parameters.





# PACKING & LABEL SPECIFICATIONS





## TERMS OF USE

- 1. Data presented in this document reflect statistical figures and should be treated as technical reference only.
- 2. Contents within this document are subject to improvement and enhancement changes without notice.
- 3. The product(s) in this document are designed to be operated within the electrical and environmental specifications indicated on the datasheet. User accepts full risk and responsibility when operating the product(s) beyond their intended specifications.
- 4. The product(s) described in this document are intended for electronic applications in which a person's life is not reliant upon the LED. Please consult with a SunLED representative for special applications where the LED may have a direct impact on a person's life.
- 5. The contents within this document may not be altered without prior consent by SunLED.
- 6. Additional technical notes are available at <a href="https://www.SunLEDusa.com/TechnicalNotes.asp">https://www.SunLEDusa.com/TechnicalNotes.asp</a>

Dec 07,2020