

Part Number: XZDG45SB

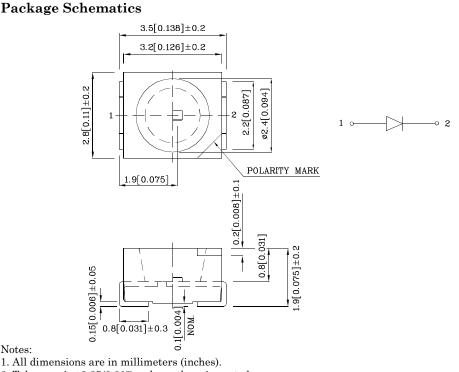
3.5x2.8mm NINJA LED

Features

- Ideal for indication light on hand held products
- Long life and robust package
- Variety of lens types and color choices available
- Standard Package: 2000pcs/ Reel
- MSL (Moisture Sensitivity Level): 3
- Black case
- RoHS compliant







2. Tolerance is $\pm 0.25(0.01")$ unless otherwise noted.

Notes:

3. Specifications are subject to change without notice.

Absolute Maximum Ratings (T _A =25°C)	DG (InGaN)	Unit		
Reverse Voltage		5	V	
Forward Current	$\mathbf{I}_{\mathbf{F}}$	30	mA	
Forward Current (Peak) 1/10 Duty Cycle 0.1ms Pulse Width	ifs	150	mA	
Power Dissipation	\mathbf{P}_{D}	123	mW	
Operating Temperature	$T_{\rm A}$	$-40 \sim +85$	°C	
Storage Temperature	Tstg	$-40 \sim +85$. C	
Electrostatic Discharge Threshold (HBM)	450	V		

DEVICES

Operating Characteristics (T _A =25°C)		DG (InGaN)	Unit
Forward Voltage (Typ.) (I _F =20mA)	V_{F}	3.3	V
Forward Voltage (Max.) (I _F =20mA)	V_{F}	4.1	V
Reverse Current (Max.) (V _R =5V)	I_R	50	uA
Wavelength of Peak Emission CIE127-2007*(Typ.) (I _F =20mA)	λР	515*	nm
Wavelength of Dominant Emission CIE127-2007*(Typ.) (I _F =20mA)	λD	525*	nm
Spectral Line Full Width At Half-Maximum (Typ.) (I _F =20mA)	$ riangle \lambda$	30	nm
Capacitance (Typ.) (V _F =0V, f=1MHz)	С	45	pF

Part Number	Emitting Color	Emitting Material	Lens-color	Luminous Intensity CIE127-2007* (I _F =20mA) mcd		Wavelength CIE127-2007* λΡ nm	Viewing Angle 20 1/2
				min.	typ.		
XZDG45SB	Green	InGaN	Water Clear	120*	250*	515*	120°

*Luminous intensity value and wavelength are in accordance with CIE127-2007 standards.

Sep 18,2012

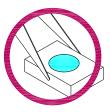
XDSB5031 V3-Z Layout: Maggie L.



Handling Precautions

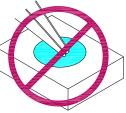
Compare to epoxy encapsulant that is hard and brittle, silicone is softer and flexible. Although its characteristic significantly reduces thermal stress, it is more susceptible to damage by external mechanical force. As a result, special handling precautions need to be observed during assembly using silicone encapsulated LED products. Failure to comply might lead to damage and premature failure of the LED.

1. Handle the component along the side surfaces by using forceps or appropriate tools.

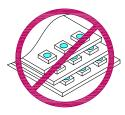


2. Do not directly touch or handle the silicone lens surface. It may damage the internal circuitry.



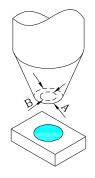


3. Do not stack together assembled PCBs containing exposed LEDs. Impact may scratch the silicone lens or damage the internal circuitry.



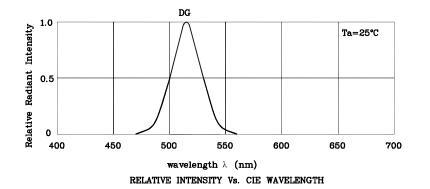
4.1. The inner diameter of the SMD pickup nozzle should not exceed the size of the LED to prevent air leaks.

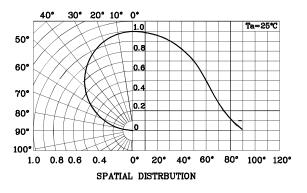
4.2. A pliable material is suggested for the nozzle tip to avoid scratching or damaging the LED surface during pickup.4.3. The dimensions of the component must be accurately programmed in the pick-and-place machine to insure precise pickup and avoid damage during production.



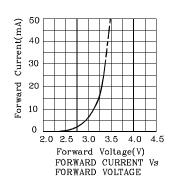
5. As silicone encapsulation is permeable to gases, some corrosive substances such as H₂S might corrode silver plating of leadframe. Special care should be taken if an LED with silicone encapsulation is to be used near such substances.

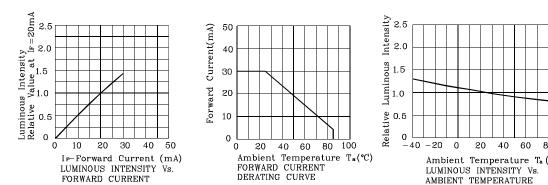


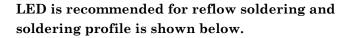




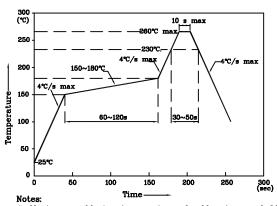
♦ DG







80 Ambient Temperature Ta(°C) LUMINOUS INTENSITY Vs.



Reflow Soldering Profile for SMD Products (Pb-Free Components)

1. Maximum soldering temperature should not exceed 260°C 2. Recommended reflow temperature: 145°C-260°C

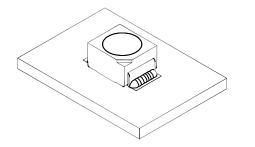
Do not put stress to the epoxy resin during З.

high temperatures conditions

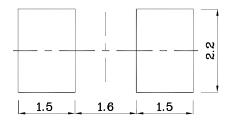


Part Number: XZDG45SB 3.5x2.8mm NINJA LED

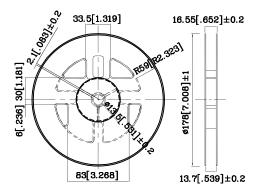
✤ The device has a single mounting surface. The device must be mounted according to the specifications.



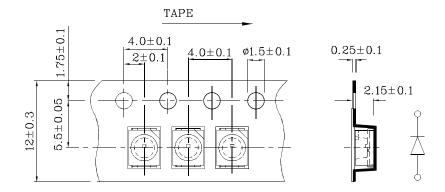
Recommended Soldering Pattern (Units : mm; Tolerance: ± 0.1)



Reel Dimension



Tape Specification (Units : mm)



Remarks:

If special sorting is required (e.g. binning based on forward voltage, Luminous intensity / luminous flux, or wavelength), the typical accuracy of the sorting process is as follows:

1. Wavelength: +/-1nm

2. Luminous intensity / luminous flux: +/-15\%

3. Forward Voltage: +/-0.1V $\,$

Note: Accuracy may depend on the sorting parameters.

Sep 18,2012



PACKING & LABEL SPECIFICATIONS

