

Part Number: XZMDK78W

3.2 x 2.4 mm SMD Chip LED Lamp

Features

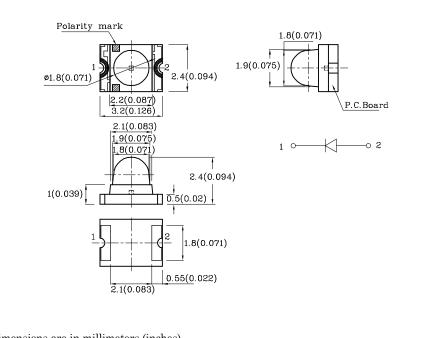
- Ideal for indication light on hand held products
- Long life and robust package
- Standard Package: 1,500pcs/ Reel
- MSL (Moisture Sensitivity Level): 3
- Halogen-free
- RoHS compliant





ATTENTION OBSERVE PRECAUTIONS FOR HANDLING ELECTROSTATIC DISCHARGE SENSITIVE DEVICES

Package Schematics



Notes: 1. All dimensions are in millimeters (inches).

2. Tolerance is $\pm 0.1(0.004")$ unless otherwise noted.

3. Specifications are subject to change without notice.

| Absolute Maximum Ratings (T _A =25°C) | | Red (AlGaInP) | Unit | |
|--|---------------------------|------------------|------|--|
| Reverse Voltage | V_{R} | 5 | V | |
| Forward Current | \mathbf{I}_{F} | 30 | mA | |
| Forward Current (Peak) 1/10 Duty Cycle 0.1ms Pulse Width | ifs | 185 | mA | |
| Power Dissipation | PD | 75 | mW | |
| Operating Temperature | T _A | $-40 \sim +85$ | °C | |
| Storage Temperature | Tstg | $-40 \sim +85$ | U | |

A Relative Humidity between 40% and 60% is recommended in ESD-protected work areas to reduce static build up during assembly process (Reference JEDEC/JESD625-A and JEDEC/J-STD-033)

| Operating Characteristics (T _A =25°C) | | Red (AlGaInP) | Unit | |
|--|--------------------|------------------|-------------|--|
| Forward Voltage (Typ.) (I _F =20mA) | V_{F} | 1.95 | V | |
| Forward Voltage (Max.) (I _F =20mA) | V_{F} | 2.5 | V | |
| Reverse Current (Max.) (V _R =5V) | I_R | 10 | μΑ | |
| Wavelength of Peak Emission CIE127-2007* (Typ.) (I _F =20mA) | λP | 645* | nm | |
| Wavelength of Dominant Emission CIE127-2007* (Typ.) (I _F =20mA) | λD | 630* | nm | |
| Spectral Line Full Width At Half-Maximum (Typ.) (I _F =20mA) | $	riangle \lambda$ | 28 | nm | |
| Capacitance (Typ.) (V _F =0V, f=1MHz) | С | 35 | $_{\rm pF}$ | |

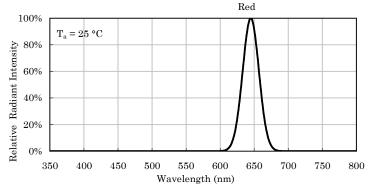
| Part Number | Emitting Color | Emitting Material | Lens-color | Luminous CIE127 (I _F =2) m | 0mA) | Wavelength CIE127-2007* nm λP | Viewing Angle 20 1/2 |
|----------------|-------------------|----------------------|-------------|--|---------------|--|----------------------------|
| | | | | min. | typ. | | |
| XZMDK78W | Red | AlGaInP | Water Clear | 1300 700* | 2690 1495* | 645* | 20° |

*Luminous intensity value and wavelength are in accordance with CIE127-2007 standards.

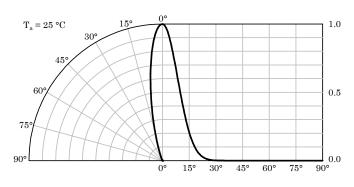
Nov 30,2020

XDSA3456 V11-X Layout: Maggie L.

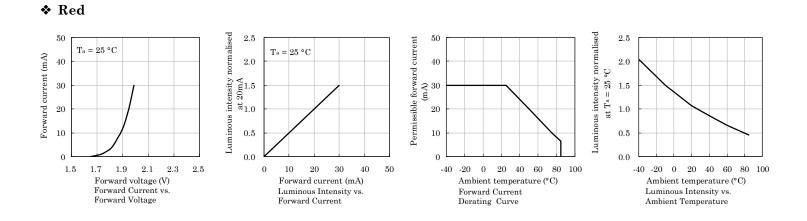




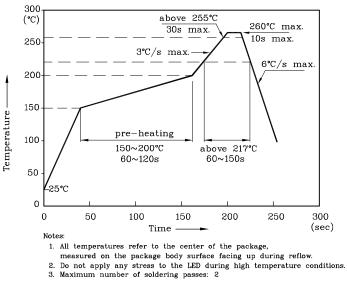
Relative Intensity Vs. CIE Wavelength



Spatial Distribution



LED is recommended for reflow soldering and soldering profile is shown below.

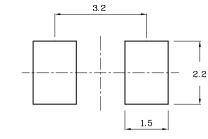


Reflow Soldering Profile for SMD Products (Pb-Free Components)

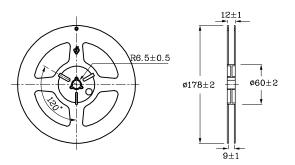


✤ The device has a single mounting surface. The device must be mounted according to the specifications.

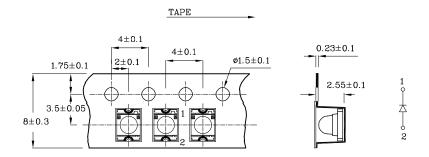
Recommended Soldering Pattern (Units : mm; Tolerance: ± 0.1)







Tape Specification (Units : mm)



Remarks:

If special sorting is required (e.g. binning based on forward voltage, Luminous intensity / luminous flux, or wavelength), the typical accuracy of the sorting process is as follows:

1. Wavelength: +/-1nm

2. Luminous intensity / luminous flux: +/-15%

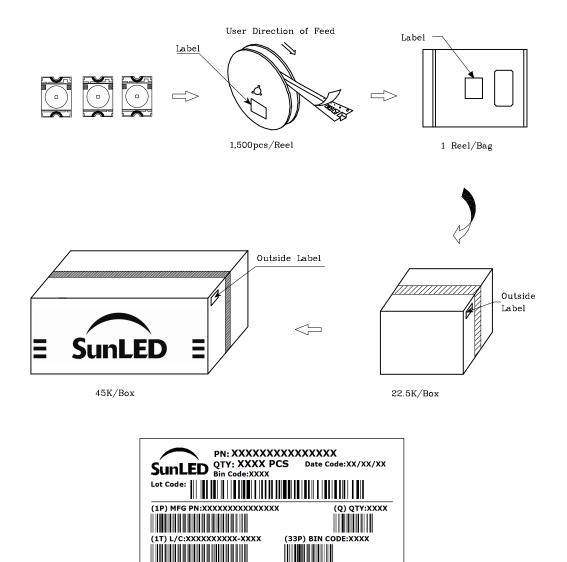
3. Forward Voltage: +/-0.1V $\,$

Note: Accuracy may depend on the sorting parameters.

Nov 30,2020



PACKING & LABEL SPECIFICATIONS



(9D) D/C:XXXX

RoHS Complia Made in China

TERMS OF USE

- 1. Data presented in this document reflect statistical figures and should be treated as technical reference only.
- 2. Contents within this document are subject to improvement and enhancement changes without notice.
- 3. The product(s) in this document are designed to be operated within the electrical and environmental specifications indicated on the datasheet. User accepts full risk and responsibility when operating the product(s) beyond their intended specifications.

COO:CN

(SP)XXXXXXXXXX

- 4. The product(s) described in this document are intended for electronic applications in which a person's life is not reliant upon the LED. Please consult with a SunLED representative for special applications where the LED may have a direct impact on a person's life.
- 5. The contents within this document may not be altered without prior consent by SunLED.
- 6. Additional technical notes are available at <u>https://www.SunLEDusa.com/TechnicalNotes.asp</u>

Nov 30,2020

XDSA3456 V11-X Layout: Maggie L.