

Part Number: XZMOK55W-3

3.2 x 1.6mm SMD Chip LED Lamp

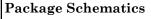
Features

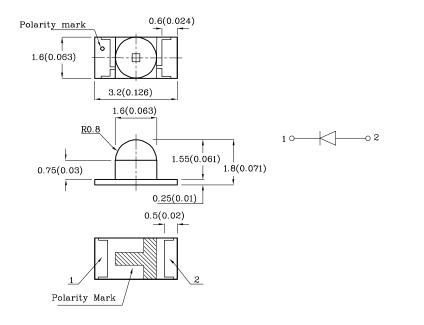
- Ideal for indication light on hand held products
- Long life and robust package
- Standard Package: 2,000pcs/ Reel
- MSL (Moisture Sensitivity Level): 3
- Halogen-free
- RoHS compliant





ATTENTION OBSERVE PRECAUTIONS FOR HANDLING ELECTROSTATIC DISCHARGE SENSITIVE DEVICES







1. All dimensions are in millimeters (inches).

- 2. Tolerance is $\pm 0.2(0.008")$ unless otherwise noted.
- 3. Specifications are subject to change without notice.

Absolute Maximum Ratings (T _A =25°C)		Orange (AlGaInP)	Unit	
Reverse Voltage	$V_{\rm R}$	5	V	
Forward Current	$\mathbf{I}_{\mathbf{F}}$	30	mA	
Forward Current (Peak) 1/10 Duty Cycle 0.1ms Pulse Width	ifs	195	mA	
Power Dissipation	\mathbf{P}_{D}	75	mW	
Operating Temperature	$T_{\rm A}$	$-40 \sim +85$	°C	
Storage Temperature	Tstg	-40 ~ +85	-0	

A Relative Humidity between 40% and 60% is recommended in ESD-protected work areas to reduce static build up during assembly process (Reference JEDEC/JESD625-A and JEDEC/J-STD-033)

Operating Characteristics (T _A =25°C)		Orange (AlGaInP)	Unit	
Forward Voltage (Typ.) (I _F =20mA)	V_{F}	2.1	V	
Forward Voltage (Max.) (I _F =20mA)	V_{F}	2.5	V	
Reverse Current (Max.) (V _R =5V)	I_R	10	μΑ	
Wavelength of Peak Emission CIE127-2007* (Typ.) (I _F =20mA)	λP	610*	nm	
Wavelength of Dominant Emission CIE127-2007* (Typ.) (I _F =20mA)	λD	605*	nm	
Spectral Line Full Width At Half-Maximum (Typ.) (I _F =20mA)	$ riangle \lambda$	29	nm	
Capacitance (Typ.) (V _F =0V, f=1MHz)	С	15	$_{\rm pF}$	

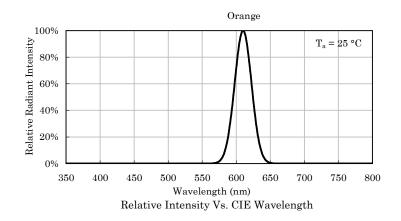
Part Number	Emitting Color	Emitting Material	Lens-color	Luminous Intensity CIE127-2007* (I _F =20mA) mcd		Wavelength CIE127-2007* λΡ nm	Viewing Angle 20 1/2
				min.	typ.		
XZMOK55W-3	Orange	AlGaInP	Water Clear	700 500*	$1590 \\ 995*$	610*	40°

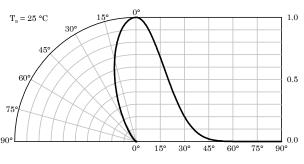
*Luminous intensity value and wavelength are in accordance with CIE127-2007 standards.

Nov 30,2020

XDSA1362 V12-X Layout: Maggie L.

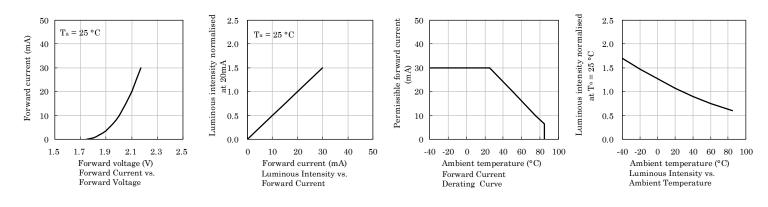




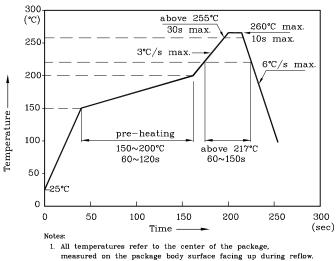


Spatial Distribution

♦ Orange



LED is recommended for reflow soldering and soldering profile is shown below.



Reflow Soldering Profile for SMD Products (Pb-Free Components)

Do not apply any stress to the LED during high temperature conditions.
Maximum number of soldering passes: 2




(Units : mm; Tolerance: ± 0.1)

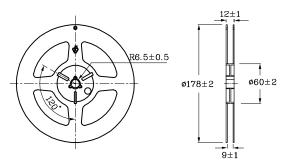
Recommended Soldering Pattern

✤ The device has a single mounting surface. The device must be mounted according to the specifications.

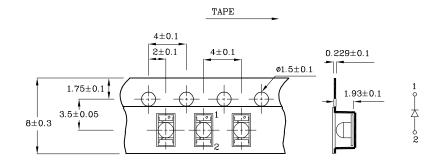




Reel Dimension (Units : mm)



Tape Specification (Units : mm)



Remarks:

If special sorting is required (e.g. binning based on forward voltage, Luminous intensity / luminous flux, or wavelength), the typical accuracy of the sorting process is as follows:

1. Wavelength: +/-1nm

2. Luminous intensity / luminous flux: +/-15%

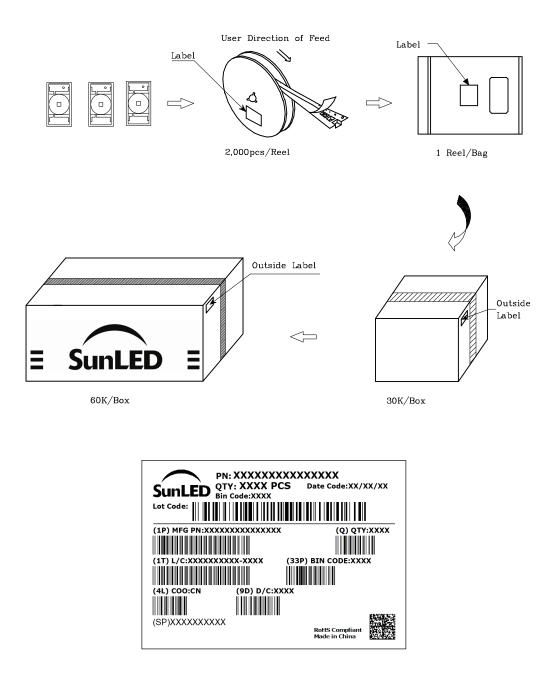
3. Forward Voltage: +/-0.1V $\,$

Note: Accuracy may depend on the sorting parameters.

Nov 30,2020



PACKING & LABEL SPECIFICATIONS



TERMS OF USE

- 1. Data presented in this document reflect statistical figures and should be treated as technical reference only.
- 2. Contents within this document are subject to improvement and enhancement changes without notice.
- 3. The product(s) in this document are designed to be operated within the electrical and environmental specifications indicated on the datasheet.
- User accepts full risk and responsibility when operating the product(s) beyond their intended specifications. 4. The product(s) described in this document are intended for electronic applications in which a person's life is not reliant upon the LED. Please
- consult with a SunLED representative for special applications where the LED may have a direct impact on a person's life.
- 5. The contents within this document may not be altered without prior consent by SunLED.
- 6. Additional technical notes are available at <u>https://www.SunLEDusa.com/TechnicalNotes.asp</u>

Nov 30,2020

XDSA1362 V12-X Layout: Maggie L.