

30, 40 or 50 Amp Latching PCB Relay

PCT90CL, PCT90DL, PCT90EL



FEATURES

- Energy Saving Latching Operation
- Most Popular Power PCB Relay
- 30, 40 or 50 Amp Switching Capacity
- Single Coil Latching
- UL Class F Insulation Standard
- Epoxy Sealed, Immersion Cleanable
- Lead Free and RoHS Compliant

UL / CUL Ratings

c**Fl**us E93379

PCT90EL 50 Amp Version	Voltage	1 Form A	1 Form B	1 Form C (SPDT)	
Load Type	voltage	(SPST-NO)	(SPST-NC)	NO	NC
Resistive 6,000 Cycles *(cULus)	277 VAC	50 A	40 A	50 A	40 A
Incandescent Lamp 3,000 Cycles	240 VAC	5,000 W		5,000 W	
Electronic Ballast 6,000 Cycles	280 VAC	16 A		16 A	
Motor Load 3,000 Cycles	277 VAC	5 HP		5 HP	

PCT90DL 40 Amp Version	Voltage	1 Form A	1 Form B	1 Form C (SPDT)	
Load Type	Voltage	(SPST-NO)	(SPST-NC)	NO	NC
Resistive 6,000 Cycles	277 VAC, 28VDC	40 A	30 A	40 A	30 A
Incandescent Lamp 5,000 Cycles	240 VAC	5,000 W	5,000 W		
Electronic Ballast 6,000 Cycles	280 VAC	5 A	5 A	5A	
Motor Load 2,000 Cycles	277 VAC	2 HP		2 HP	

PCT90CL 30 Amp Version	Voltago	1 Form A	1 Form B	1 Form C (SPDT)	
Load Type	Voltage	(SPST-NO)	(SPST-NC)	NO	NC
Resistive 6,000 Cycles	277 VAC, 28VDC	30 A	25 A	30 A	25 A
Incandescent Lamp 5,000 Cycles	240 VAC	5,000 W	5,000 W		
Electronic Ballast 6,000 Cycles	280 VAC	5 A	5 A		
Motor Load 2,000 Cycles	277 VAC	2 HP	2 HP		

CONTACT DATA

•• • • • • • • • • • • • • • • • • • • •						
Material		AgSnO2				
Initial Contact Resistance		≤ 20mΩ initial				
Service Life	Mechanical	1 x 10 ⁶ Operations				
Service Life	Electrical	Electrical				
Maximum Switching Voltage		110VDC 300VAC				
Maximum Switching Power	15,000 VA 1,500 W	12,000 VA 1,200 W	9,000 VA 900 W			
Maximum Switching Current	50 A	40 A	30 A			



14680 James Road, Rogers, MN 55374 USA

Sales: (763) 535-2339

e-mail: sales@pickercomponents.com

www.PickerComponents.com

CHARACTERISTICS

Operate Time	≤ 15 msec		
Release Time	≤ 15 msec		
Insulation Resistance	1,000 MΩ min @ 500VDC		
Dielectric Strength	50 Hz 2,500V 1 minute, Between Contact and Coil		
Dielectric Strength	50 Hz 1,500V 1 minute, Between Contacts		
Shock Resistance	200m/s ² 11msec		
Vibration Resistance	10-55 Hz Double Amplitude 1.5mm		
Operating Temperature	-55°C to +125°C		
Storage Temperature	-55°C to +155°C		
Weight	28 grams		

ORDERING INFORMATION

OINDENING III						
	Example: PCT90EL	-1C	-12	S		-X
Model:	PCT90EL (50 Amp)					
	PCT90DL (40 Amp)					
	PCT90CL (30 Amp)					
Contact Form:	1A (SPST-NO)	-				
	1B (SPST-NC)					
	1C (SPDT BBM)					
Coil Voltage:	5, 12, 24, 48		•			
Enclosure:	S: Sealed, E: Covered					
Coil Sensitivity:	Nil: PCT90EL (50 Amp) 1.5 \	Watt				
	Nil: PCT90DL (40 Amp) 0.9 \	Natt				
	Nil: PCT90CL (30 Amp) 0.9 \	Natt				
Coil:	Nil: Single Coil Latching, Dou	ıble Coil ı	not availa	ble at this	s time	
RoHS Compliant	t: -X		·		·	

Box Quantity: 600; Inner Box: 300

COIL DATA

PCT90E	(50 Amp)	Danistanaa	Must Operate	Pulse	Coil	Operate	Reset
Coil Voltage		Resistance (Ohms ± 10%)	Voltage Max	Magnitude	Power	Time	Time
Rated	Maximum	(Online ± 1070)	(VDC)	(msec)	(msec)	(msec)	(msec)
5	6	16.7	4				
12	14.4	96	9.6	> 50	1 5	- 15	~ 1E
24	28.8	384	19.2	≥ 50	1.5	≤ 15	≤ 15
48	57.6	1,536	38.4				

PCT90C/D (PCT90C/D (30/40 Amp) Resistance		Must Operate	Pulse	Coil	Operate	Reset
Coil Voltage		(Ohms ± 10%)	Voltage Max	Magnitude	Power	Time	Time
Rated	Maximum	(Onns ± 1070)	(VDC)	(msec)	(msec)	(msec)	(msec)
5	6	28	4				
12	14.4	160	9.6	≥ 50	0.9	≤ 15	≤ 15
24	28.8	960	19.2	≥ 50	0.9	≥ 13	≥ 13
48	57.6	2,560	38.4				

NOTES:

Coil should not be pulsed with less than the rated coil voltage and the pulse width should be a minimum of three times the specified operate time. If not, it is possible for the relay to settle in a magnetically neutral position.

2 of 3

Must Operate Voltage is listed for test purposes only and is not to be used as design criteria.



14680 James Road, Rogers, MN 55374 USA

Sales: (763) 535-2339

e-mail: sales@pickercomponents.com

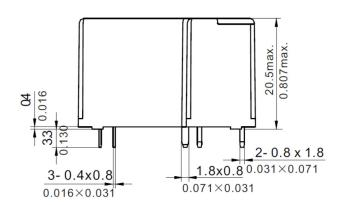
www.PickerComponents.com

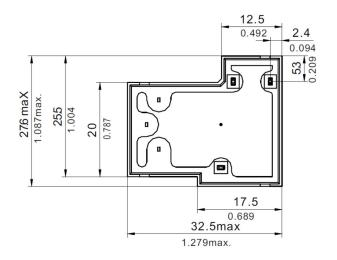
Dimensions are listed for reference purposes only.

PCT90xL Rev F 11/7/2018

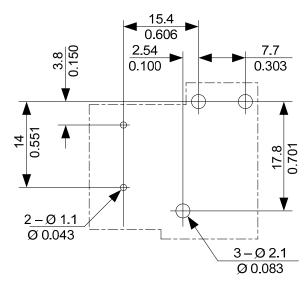
Specifications and Availability subject to change without notice.

DIMENSIONS (mm / inches)





PIN LAYOUT (mm / inches) Bottom View



SCHEMATIC

PCT90xL Rev F 11/7/2018

